# Port of Houston Authority Investment Report



For the Quarter Ended September 30, 2016

# **Table of Contents**

| • | Certification   | 3  |
|---|---|----|
| • | Executive Summary                                     | 4  |
| • | Investments   |    |
|   | <ul> <li>Detail of Investment Holdings</li> </ul>     | 7  |
|   | <ul> <li>Investment Transactions</li> </ul>           | 9  |
|   | <ul> <li>Changes in Book and Market Values</li> </ul> | 11 |
|   | <ul> <li>Investment Income</li> </ul>                 | 13 |
| • | Compliance  | 15 |
| • | Glossary  | 17 |

#### **Distribution**

Commissioners (7)

R. Guenther

T. Heidt

# Certification

The undersigned have prepared this report for the Port of Houston Authority (the "Authority") and certify that investment transactions entered into during the quarter ended September 30, 2016 were made in compliance with our Investment Policy and Chapter 2256 of the Texas Government Code (the "Public Funds Investment Act" or "PFIA"), which states: "Not less than quarterly, the investment officer shall prepare and submit to the governing body of the entity a written report of the investment transactions for all funds covered by this chapter for the preceding reporting period." The report includes the disclosures required by the Policy and the PFIA. To the extent possible, market prices have been obtained from independent pricing sources.

Ramon Yi, Senjor Director, Treasury

Reginald Hart, Manager, Treasury

R. Timothy Finley, Chief Financial Officer

October 24, 2016

# **Executive Summary**

- The Authority continues to follow a conservative investment strategy, with the following objectives, in order of priority
  - Preservation and safety of principal
  - Liquidity
  - Yield
- Total Cash and Investments\* at September 30, 2016

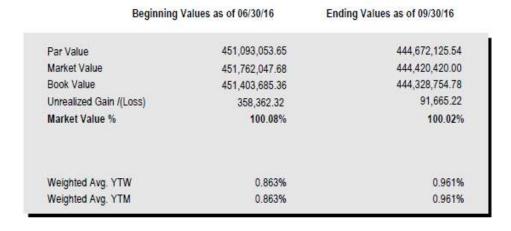
| <ul> <li>General and Operating Funds</li> </ul>    | \$<br>406.7 Million |
|--|---------------------|
| <ul> <li>Promotion and Development Fund</li> </ul> | \$<br>4.0           |
| <ul> <li>Debt Service Fund</li> </ul>              | \$<br>33.7          |
| <ul> <li>Construction and Bond Funds</li> </ul>    | \$<br>0.0           |
| Total  | \$<br>444.4 Million |

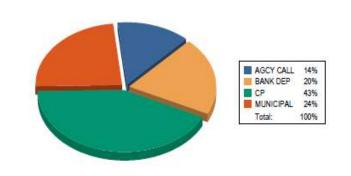
<sup>\*</sup> Investments at market value, and includes cash in regular bank accounts, some of which may not be considered part of the investment portfolio

# **Executive Summary (cont.)**

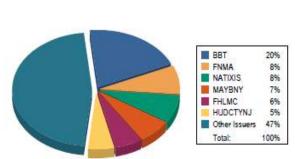
#### **Account Summary**

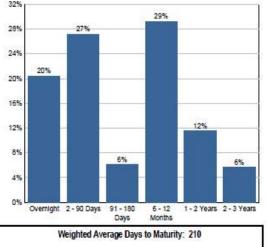
#### Allocation by Security Type

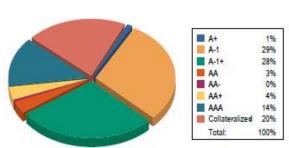




# Allocation by Issuer Maturity Distribution % Credit Quality

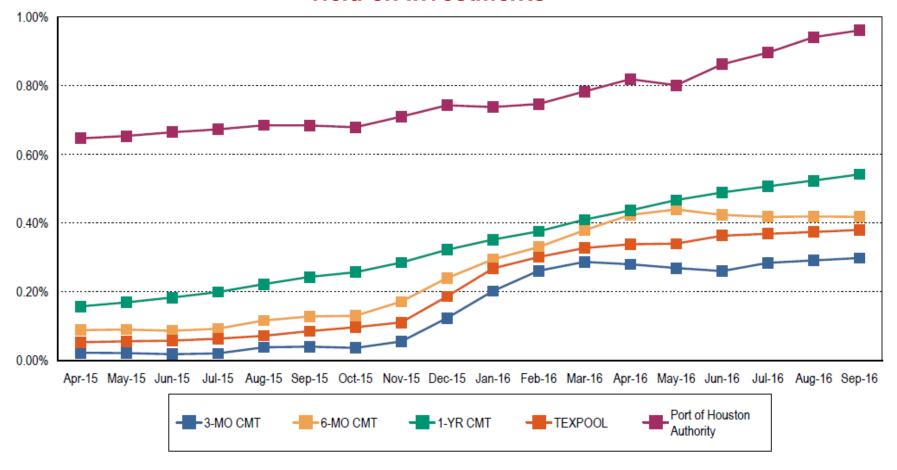






# **Executive Summary (cont.)**

## Yield on Investments



Note 1: CMT stands for Constant Maturity Treasury. This data is published in Federal Reserve Statistical Release H.15 and represents an average of all actively traded Treasury securities having that time remaining until maturity. This is a standard industry benchmark for Treasury securities. The CMT benchmarks are moving averages. The 3-month CMT is the daily average for the previous 3 months, the 6-month CMT is the daily average for the previous 6 months, and the 1-year and 2-year CMTs are the daily averages for the previous 12-months.

Note 2: Benchmark data for TexPool is the monthly average yield.

# Detail of Investment Holdings

## As of September 30, 2016

|                |            |           |                                    |       |          | <u> </u>  | <u> </u>  |               | <del></del>    |               |               |              |               |                |                 |       |       |
|----------------|------------|-----------|------------------------------------|-------|----------|-----------|-----------|---------------|----------------|---------------|---------------|--------------|---------------|----------------|-----------------|-------|-------|
| CUSIP          | Settle     | See Tune  | Sec. Description                   | CPN   | Mty Date | Next Call | Call Type | Par Value     | Purch<br>Price | Orig Cost     | Book Value    | Mkt<br>Price | Market Value  | Days<br>to Mty | Days<br>to Call | YTM   | YTW   |
| COOIF          | Date       | Sec. Type | oec. Description                   | UFN   | mty Date | Next Call | Gall Type | rai vaius     | 11100          | Ong Cost      | BOOK Value    | 11100        | Market Value  | to mty         | to can          | 11100 | 1144  |
| Debt Service F | und        |           |                                    |       |          |           |           |               |                |               |               |              |               |                |                 |       |       |
| BBT-PTHOU      |            | BANK DEP  | BB&T                               |       |          |           |           | 33,665,359.64 | 100.000        | 33,665,359.64 | 33,665,359.64 | 100.000      | 33,665,359.64 | 1              |                 | 0.380 | 0.380 |
| Total for Debt | Service Fu | ınd       |                                    |       |          |           |           | 33,665,359.64 | 100.000        | 33,665,359.64 | 33,665,359.64 | 100.000      | 33,665,359.64 | 1              |                 | 0.380 | 0.380 |
| General Fund   |            |           |                                    |       |          |           |           |               |                |               |               |              |               |                |                 |       |       |
| BBT-PTHOU      |            | BANK DEP  | BB&T                               |       |          |           |           | 51,782,586.26 | 100.000        | 51,782,586.26 | 51,782,586.26 | 100.000      | 51,782,586.26 | 1              |                 | 0.380 | 0.380 |
| JPM-PHA        |            | BANK DEP  | JPM Chase Bk                       |       |          |           |           | 1,191,497.91  | 100.000        | 1,191,497.91  | 1,191,497.91  | 100.000      | 1,191,497.91  | 1              |                 | 0.000 | 0.000 |
| 20772JKJ0      | 03/31/14   | MUNICIPAL | State of CT GO                     | 1.032 | 10/15/16 |           |           | 1,000,000.00  | 100.000        | 1,000,000.00  | 1,000,000.00  | 100.012      | 1,000,120.00  | 15             |                 | 1.032 | 1.032 |
| 730146AV9      | 10/08/15   | MUNICIPAL | PMA Levy & Aid WI                  | 1.000 | 10/21/16 |           |           | 3,000,000.00  | 100.308        | 3,009,240.00  | 3,000,487.59  | 100.000      | 3,000,000.00  | 21             |                 | 0.700 | 0.700 |
| 56108JKU4      | 02/16/16   | CP - DISC | Malayan Banking BHD                |       | 10/28/16 |           |           | 25,000,000.00 | 99.263         | 24,815,833.33 | 24,980,500.00 | 99.959       | 24,989,675.00 | 28             |                 | 1.048 | 1.048 |
| 56108JKU4      | 07/27/16   | CP - DISC | Malayan Banking BHD                |       | 10/28/16 |           |           | 5,000,000.00  | 99.793         | 4,989,666.67  | 4,997,000.00  | 99.959       | 4,997,935.00  | 28             |                 | 0.802 | 0.802 |
| 59447PN56      | 03/18/16   | MUNICIPAL | MI Finance Auth Rev                | 5.000 | 11/01/16 |           |           | 1,150,000.00  | 102.431        | 1,177,956.50  | 1,153,765.16  | 100.269      | 1,153,093.50  | 32             |                 | 1.051 | 1.051 |
| 443728EF3      | 11/12/15   | MUNICIPAL | Hudson Cty NJ Imprv Auth<br>Rev    | 1.500 | 11/11/16 |           |           | 10,825,000.00 | 100.692        | 10,899,909.00 | 10,833,414.49 | 100.035      | 10,828,788.75 | 42             |                 | 0.799 | 0.799 |
| 413890DM3      | 12/23/14   | MUNICIPAL | Houston Sports Auth Rev            | 1.324 | 11/15/16 |           |           | 3,770,000.00  | 100.000        | 3,770,000.00  | 3,770,000.00  | 100.012      | 3,770,452.40  | 46             |                 | 1.324 | 1.324 |
| 64985HHZ3      | 03/31/14   | MUNICIPAL | NY ST Envrnmntl Fac Rev            | 0.986 | 11/15/16 | Anytime   | CONT      | 895,000.00    | 100.000        | 895,000.00    | 895,000.00    | 99.973       | 894,758.35    | 46             | 5               | 0.986 | 0.986 |
| 00280NLR9      | 03/02/16   | CP - DISC | Abbey Nat'l N America              |       | 11/25/16 |           |           | 20,000,000.00 | 99.252         | 19,850,366.67 | 19,969,291.60 | 99.902       | 19,980,440.00 | 56             |                 | 1.013 | 1.013 |
| 64966HTM2      | 12/15/15   | MUNICIPAL | New York City, NY GO               | 4.000 | 12/01/16 |           |           | 1,900,000.00  | 102.862        | 1,954,378.00  | 1,909,452.58  | 100.503      | 1,909,557.00  | 62             |                 | 1.000 | 1.000 |
| 476576JX2      | 01/11/16   | MUNICIPAL | City of Jersey City, NJ GO         | 1.500 | 12/09/16 |           |           | 10,000,000.00 | 100.450        | 10,045,000.00 | 10,009,324.30 | 100.058      | 10,005,800.00 | 70             |                 | 1.000 | 1.000 |
| 702725VF6      | 12/15/15   | MUNICIPAL | Passaic Cty, NJ GO                 | 1.500 | 12/13/16 |           |           | 12,970,000.00 | 100.521        | 13,037,573.70 | 12,983,590.23 | 100.109      | 12,984,189.18 | 74             |                 | 0.975 | 0.975 |
| 22533TMP8      | 03/29/16   | CP - DISC | Credit Agricole                    |       | 12/23/16 |           |           | 10,000,000.00 | 99.212         | 9,921,168.06  | 9,975,676.40  | 99.807       | 9,980,730.00  | 84             |                 | 1.063 | 1.063 |
| 89233GMP8      | 03/29/16   | CP - DISC | Toyota Mtr Cr                      |       | 12/23/16 |           |           | 15,000,000.00 | 99.268         | 14,890,158.33 | 14,966,108.40 | 99.834       | 14,975,145.00 | 84             |                 | 0.987 | 0.987 |
| 45462TDY5      | 09/15/15   | MUNICIPAL | IN Bond Bk Rev                     | 1.057 | 01/15/17 |           |           | 4,455,000.00  | 100.180        | 4,463,019.00  | 4,456,741.50  | 100.121      | 4,460,390.55  | 107            |                 | 0.921 | 0.921 |
| 14329NDS0      | 12/27/12   | MUNICIPAL | City of Carmel, IN Redev<br>Auth   | 1.188 | 02/01/17 |           |           | 2,695,000.00  | 100.000        | 2,695,000.00  | 2,695,000.00  | 100.141      | 2,698,799.95  | 124            |                 | 1.188 | 1.188 |
| 63873JQ29      | 06/08/16   | CP - DISC | Natixis NY                         |       | 03/02/17 |           |           | 10,000,000.00 | 99.166         | 9,916,562.50  | 9,952,500.00  | 99.507       | 9,950,700.00  | 153            |                 | 1.134 | 1.134 |
| 22533TQ33      | 06/08/16   | CP - DISC | Credit Agricole                    |       | 03/03/17 |           |           | 10,000,000.00 | 99.196         | 9,919,600.00  | 9,954,100.00  | 99.518       | 9,951,790.00  | 154            |                 | 1.089 | 1.089 |
| 791697DC6      | 02/12/13   | MUNICIPAL | St. Louis MO Spl Admin Sch<br>Dist | 4.000 | 04/01/17 |           |           | 2,000,000.00  | 110.879        | 2,217,580.00  | 2,026,926.94  | 101.556      | 2,031,120.00  | 183            |                 | 1.290 | 1.290 |
| 46640PR39      | 07/07/16   | CP - DISC | J.P.Morgan Sec                     |       | 04/03/17 |           |           | 15,000,000.00 | 99.246         | 14,886,937.50 | 14,922,949.95 | 99.460       | 14,919,060.00 | 185            |                 | 1.013 | 1.013 |
| 443728EH9      | 04/19/16   | MUNICIPAL | Hudson Cty NJ Imprv Auth<br>Rev    | 2.000 | 04/19/17 |           |           | 12,138,000.00 | 100.940        | 12,252,097.20 | 12,200,753.46 | 100.469      | 12,194,902.94 | 201            |                 | 1.050 | 1.050 |
| 06538BRM7      | 07/27/16   | CP - DISC | Bk of Tokyo Mitsubishi NY          |       | 04/21/17 |           |           | 20,000,000.00 | 99.192         | 19,838,455.56 | 19,878,238.80 | 99.374       | 19,874,820.00 | 203            |                 | 1.094 | 1.094 |
| 00280NSC5      | 08/17/16   | CP - DISC | Abbey Nat'l Treas Srvc             |       | 05/12/17 |           |           | 20,000,000.00 | 99.021         | 19,804,211.11 | 19,837,086.20 | 99.191       | 19,838,220.00 | 224            |                 | 1.328 | 1.328 |

# Detail of Investment Holdings (cont.)

## As of September 30, 2016

| 100            |                |                |                                  |       |          |           |           |                |                |                |                |              |                |                |                 |       |       |
|----------------|----------------|----------------|----------------------------------|-------|----------|-----------|-----------|----------------|----------------|----------------|----------------|--------------|----------------|----------------|-----------------|-------|-------|
| CUSIP          | Settle<br>Date | Sec. Type      | Sec. Description                 | CPN   | Mty Date | Next Call | Call Type | Par Value      | Purch<br>Price | Orig Cost      | Book Value     | Mkt<br>Price | Market Value   | Days<br>to Mty | Days<br>to Call | YTM   | YTW   |
| General Fund   |                |                |                                  |       |          |           |           |                |                |                |                |              |                |                |                 |       |       |
| 09659JSC8      | 08/17/16       | CP - DISC      | BNP Paribas Fortis SA/NY         |       | 05/12/17 |           |           | 15,000,000.00  | 99.006         | 14,850,925.00  | 14,875,956.30  | 99.272       | 14,890,800.00  | 224            |                 | 1.348 | 1.348 |
| 682455AR1      | 05/18/16       | MUNICIPAL      | County of Oneida NY GO           | 1.500 | 05/18/17 |           |           | 1,911,610.00   | 100.644        | 1,923,920.77   | 1,919,372.63   | 100.297      | 1,917,285.57   | 230            |                 | 0.851 | 0.851 |
| 187468JG9      | 06/17/16       | MUNICIPAL      | Clinton Cty NY BANS              | 2.500 | 06/09/17 |           |           | 10,000,000.00  | 101.451        | 10,145,100.00  | 10,102,229.50  | 100.875      | 10,087,500.00  | 252            |                 | 1.008 | 1.008 |
| 63873JTP5      | 09/27/16       | CP - DISC      | Natixis NY                       |       | 06/23/17 |           |           | 15,000,000.00  | 99.002         | 14,850,368.75  | 14,852,593.80  | 98.973       | 14,845,935.00  | 266            |                 | 1.348 | 1.348 |
| 63873JTP5      | 09/27/16       | CP - DISC      | Natixis NY                       |       | 06/23/17 |           |           | 10,000,000.00  | 99.002         | 9,900,245.83   | 9,901,729.20   | 98.973       | 9,897,290.00   | 266            |                 | 1.348 | 1.348 |
| 14329NDT8      | 12/27/12       | MUNICIPAL      | City of Carmel, IN Redev<br>Auth | 1.238 | 08/01/17 |           |           | 2,805,000.00   | 100.000        | 2,805,000.00   | 2,805,000.00   | 100.233      | 2,811,535.65   | 305            |                 | 1.238 | 1.238 |
| 661334DR0      | 02/14/13       | MUNICIPAL      | N Orange Cty CA CC Dist          | 1.240 | 08/01/17 |           |           | 4,250,000.00   | 100.000        | 4,250,000.00   | 4,250,000.00   | 100.505      | 4,271,462.50   | 305            |                 | 1.240 | 1.240 |
| 796720JG6      | 05/02/13       | MUNICIPAL      | San Bernardino CA Cmty<br>Clg    | 1.686 | 08/01/17 |           |           | 1,250,000.00   | 100.000        | 1,250,000.00   | 1,250,000.00   | 100.427      | 1,255,337.50   | 305            |                 | 1.686 | 1.686 |
| 094171JD8      | 08/05/16       | MUNICIPAL      | Township of Bloomfield, NJ<br>GO | 1.500 | 08/04/17 |           |           | 1,072,000.00   | 100.444        | 1,076,759.68   | 1,076,014.35   | 100.491      | 1,077,263.52   | 308            |                 | 1.050 | 1.050 |
| 67868UDN0      | 04/05/13       | MUNICIPAL      | OK Cty Fina Auth Ed Rev          | 4.000 | 03/01/18 |           |           | 4,650,000.00   | 112.334        | 5,223,531.00   | 4,819,636.28   | 104.033      | 4,837,534.50   | 517            |                 | 1.390 | 1.390 |
| 442368KU9      | 08/22/16       | MUNICIPAL      | Houston TX Cmty Clg Rev          | 1.860 | 04/15/18 |           |           | 1,295,000.00   | 101.483        | 1,314,204.85   | 1,312,954.73   | 101.328      | 1,312,197.60   | 562            |                 | 0.950 | 0.950 |
| 3134G43V8      | 05/15/13       | AGCY CALL      | FHLMC                            | 1.050 | 05/15/18 | 11/15/16  | QRTLY     | 25,000,000.00  | 100.000        | 25,000,000.00  | 25,000,000.00  | 100.008      | 25,002,100.00  | 592            | 46              | 1.050 | 1.050 |
| 3135G0XG3      | 05/21/13       | AGCY CALL      | FNMA                             | 1.000 | 05/21/18 | 11/21/16  | QRTLY     | 20,000,000.00  | 99.900         | 19,980,000.00  | 19,993,333.00  | 100.003      | 20,000,540.00  | 598            | 52              | 1.021 | 1.021 |
| 3135G0G31      | 11/04/15       | AGCY CALL      | FNMA                             | 1.200 | 01/29/19 | 10/29/16  | QRTLY     | 15,000,000.00  | 99.750         | 14,962,500.00  | 14,972,827.95  | 99.969       | 14,995,335.00  | 851            | 29              | 1.279 | 1.279 |
| 341271AA2      | 06/10/16       | MUNICIPAL      | FL SBA Rev                       | 2.163 | 07/01/19 |           | CONT      | 10,000,000.00  | 102.094        | 10,209,400.00  | 10,188,683.90  | 101.873      | 10,187,300.00  | 1,004          |                 | 1.460 | 1.460 |
| Total for Gene | eral Fund      |                |                                  |       |          |           |           | 407,005,694.17 | 100.000        | 406,965,753.18 | 406,662,323.41 | 99.943       | 406,753,988.63 | 229            |                 | 1.015 | 1.015 |
| Promotion & D  | )evelopmer     | nt Fund 74     |                                  |       |          |           |           |                |                |                |                |              |                |                |                 |       |       |
| BBT-PTHOU      |                | BANK DEP       | BB&T                             |       |          |           |           | 4,001,071.73   | 100.000        | 4,001,071.73   | 4,001,071.73   | 100.000      | 4,001,071.73   | 1              |                 | 0.380 | 0.380 |
| Total for Pron | notion & De    | evelopment Fun | d 74                             |       |          |           |           | 4,001,071.73   | 100.000        | 4,001,071.73   | 4,001,071.73   | 100.000      | 4,001,071.73   | 1              |                 | 0.380 | 0.380 |
| Total for Port | of Houston     | Authority      |                                  |       |          |           |           | 444.070.405.5  | 400.00-        | *******        |                | 00.045       |                |                |                 |       |       |
| TOTAL TOTAL    | or mouston     | Authority      |                                  |       |          |           |           | 444,672,125.54 | 100.000        | 444,632,184.55 | 444,328,754.78 | 99.948       | 444,420,420.00 | 210            |                 | 0.961 | 0.961 |

Note: Bank deposits at BB&T and JPMorgan Chase are fully collateralized in accordance with Chapter 2257, Texas Government Code ("Public Funds Collateral Act").

# **Investment Transactions**

## Quarter Ended September 30, 2016

| Trade<br>Date | Settle<br>Date | CUSIP     | Security<br>Type | Security Description         | Coupon | Mity Date | Call Date | Par Value      | Price   | Principal<br>Amount | Int Purchased /<br>Received | Total Amount   | Realized<br>Gain / Loss Y | тм   | YTW   |
|---------------|----------------|-----------|------------------|------------------------------|--------|-----------|-----------|----------------|---------|---------------------|-----------------------------|----------------|---------------------------|------|-------|
| General Fi    | und            |           |                  |                              |        |           |           |                |         |                     |                             |                |                           |      |       |
| Calls         |                |           |                  |                              |        |           |           |                |         |                     |                             |                |                           |      |       |
| 08/14/16      | 08/15/16       | 3135G0WU3 | AGCY CALL        | FNMA                         | 0.750  | 05/15/17  | 08/15/16  | 35,000,000.00  | 100.000 | 35,000,000.00       | 65,625.00                   | 35,065,625.00  | 0.                        | .750 | 0.750 |
| 09/26/16      | 09/27/16       | 3136G1GJ2 | AGCY CALL        | FNMA                         | 0.850  | 06/27/17  | 09/27/16  | 20,000,000.00  | 100.000 | 20,000,000.00       | 0.00                        | 20,000,000.00  | 0.                        | .850 | 0.850 |
| Total for:    | Calls          |           |                  |                              |        |           |           | 55,000,000.00  |         | 55,000,000.00       | 65,625.00                   | 55,065,625.00  | 0.                        | .786 | 0.786 |
| Maturities    |                |           |                  |                              |        |           |           |                |         |                     |                             |                |                           |      |       |
| 07/01/16      | 07/01/16       | 040580GA4 | MUNICIPAL        | AZ School Facilities Board   | 0.812  | 07/01/16  |           | 3,235,000.00   | 100.000 | 3,235,000.00        | 0.00                        | 3,235,000.00   | 0.                        | .500 |       |
| 07/01/16      | 07/01/16       | 34074GDF8 | MUNICIPAL        | FL Hurricane Catastrophe     | 1.298  | 07/01/16  |           | 7,215,000.00   | 100.000 | 7,215,000.00        | 0.00                        | 7,215,000.00   | 0.                        | .601 |       |
| 07/01/16      | 07/01/16       | 592112LG9 | MUNICIPAL        | Metro Nashville & Davidson   | 1.007  | 07/01/16  |           | 2,000,000.00   | 100.000 | 2,000,000.00        | 0.00                        | 2,000,000.00   | 1.                        | .007 |       |
| 07/22/16      | 07/22/16       | 22533TGN0 | CP - DISC        | Credit Agricole              |        | 07/22/16  |           | 10,000,000.00  | 100.000 | 10,000,000.00       | 0.00                        | 10,000,000.00  | 0.                        | .689 |       |
| 07/22/16      | 07/22/16       | 63873JGN4 | CP - DISC        | Natixis Finance              |        | 07/22/16  |           | 15,000,000.00  | 100.000 | 15,000,000.00       | 0.00                        | 15,000,000.00  | 0.                        | .699 |       |
| 08/01/16      | 08/01/16       | 14329NDR2 | MUNICIPAL        | City of Carmel, IN Redev Au  | 0.990  | 08/01/16  |           | 2,155,000.00   | 100.000 | 2,155,000.00        | 0.00                        | 2,155,000.00   | 0.                        | .990 |       |
| 08/01/16      | 08/01/16       | 35824NCE7 | MUNICIPAL        | Fresno Cty CA Fina Auth Le   | 3.000  | 08/01/16  |           | 1,955,000.00   | 100.000 | 1,955,000.00        | 0.00                        | 1,955,000.00   | 1.                        | .250 |       |
| 09/23/16      | 09/23/16       | 63873JJP6 | CP - DISC        | Natixis Finance              |        | 09/23/16  |           | 10,000,000.00  | 100.000 | 10,000,000.00       | 0.00                        | 10,000,000.00  | 0.                        | .901 |       |
| 09/26/16      | 09/26/16       | 730146AU1 | MUNICIPAL        | PMA Levy & Aid WI            | 1.000  | 09/26/16  |           | 8,250,000.00   | 100.000 | 8,250,000.00        | 0.00                        | 8,250,000.00   | 0.                        | .680 |       |
| Total for:    | Maturities     |           |                  |                              |        |           |           | 59,810,000.00  |         | 59,810,000.00       | 0.00                        | 59,810,000.00  | 0.                        | .745 |       |
| Purchases     | 5              |           |                  |                              |        |           |           |                |         |                     |                             |                |                           |      |       |
| 07/07/16      | 07/07/16       | 46640PR39 | CP - DISC        | J.P.Morgan Sec               |        | 04/03/17  |           | 15,000,000.00  | 99.246  | 14,886,937.50       | 0.00                        | 14,886,937.50  | 1.                        | .013 | 1.013 |
| 07/26/16      | 07/27/16       | 56108JKU4 | CP - DISC        | Malayan Banking BHD          |        | 10/28/16  |           | 5,000,000.00   | 99.793  | 4,989,666.67        | 0.00                        | 4,989,666.67   | 0.                        | .802 | 0.802 |
| 07/27/16      | 07/27/16       | 06538BRM7 | CP - DISC        | Bk of Tokyo Mitsubishi NY    |        | 04/21/17  |           | 20,000,000.00  | 99.192  | 19,838,455.56       | 0.00                        | 19,838,455.56  | 1.                        | .094 | 1.094 |
| 07/29/16      | 08/05/16       | 094171JD8 | MUNICIPAL        | Township of Bloomfield, NJ ( | 1.500  | 08/04/17  |           | 1,072,000.00   | 100.444 | 1,076,759.68        | 0.00                        | 1,076,759.68   | 1.                        | .050 | 1.050 |
| 08/17/16      | 08/22/16       | 442368KU9 | MUNICIPAL        | Houston TX Cmty Clg Rev      | 1.860  | 04/15/18  |           | 1,295,000.00   | 101.483 | 1,314,204.85        | 8,497.36                    | 1,322,702.21   | 0.                        | .950 | 0.950 |
| 08/17/16      | 08/17/16       | 00280NSC5 | CP - DISC        | Abbey Nat'l Treas Srvc       |        | 05/12/17  |           | 20,000,000.00  | 99.021  | 19,804,211.11       | 0.00                        | 19,804,211.11  | 1.                        | .328 | 1.328 |
| 08/17/16      | 08/17/16       | 09659JSC8 | CP - DISC        | BNP Paribas Fortis SA/NY     |        | 05/12/17  |           | 15,000,000.00  | 99.006  | 14,850,925.00       | 0.00                        | 14,850,925.00  | 1.                        | .348 | 1.348 |
| 09/27/16      | 09/27/16       | 63873JTP5 | CP - DISC        | Natixis NY                   |        | 06/23/17  |           | 15,000,000.00  | 99.002  | 14,850,368.75       | 0.00                        | 14,850,368.75  | 1.                        | .348 | 1.348 |
| 09/27/16      | 09/27/16       | 63873JTP5 | CP - DISC        | Natixis NY                   |        | 06/23/17  |           | 10,000,000.00  | 99.002  | 9,900,245.83        | 0.00                        | 9,900,245.83   | 1.                        | .348 | 1.348 |
| Total for:    | Purchase       | s         |                  |                              |        |           |           | 102,367,000.00 |         | 101,511,774.95      | 8,497.36                    | 101,520,272.31 | 1.                        | .211 | 1.211 |

# Investment Transactions (cont.)

## Quarter Ended September 30, 2016

| Trade<br>Date | Settle    | CUSIP     | Security<br>Type | Security Description        | Coupon | Mity Date | Call Date | Par Value | Price | Principal<br>Amount | Int Purchased /<br>Received | Total Amount | Realized<br>Gain / Loss | YTM | YTW |
|---------------|-----------|-----------|------------------|-----------------------------|--------|-----------|-----------|-----------|-------|---------------------|-----------------------------|--------------|-------------------------|-----|-----|
| General F     | und       |           |                  |                             |        |           |           |           |       |                     |                             |              |                         |     |     |
| Income Pa     | ayments   |           |                  |                             |        |           |           |           |       |                     |                             |              |                         |     |     |
| 07/01/16      | 07/01/16  | 040580GA4 | MUNICIPAL        | AZ School Facilities Board  | 0.812  | 07/01/16  |           |           |       | 0.00                | 13,134.10                   | 13,134.10    |                         |     |     |
| 07/01/16      | 07/01/16  | 34074GDF8 | MUNICIPAL        | FL Hurricane Catastrophe    | 1.298  | 07/01/16  |           |           |       | 0.00                | 46,825.35                   | 46,825.35    |                         |     |     |
| 07/01/16      | 07/01/16  | 341271AA2 | MUNICIPAL        | FL SBA Rev                  | 2.163  | 07/01/19  |           |           |       | 0.00                | 67,894.17                   | 67,894.17    |                         |     |     |
| 07/01/16      | 07/01/16  | 592112LG9 | MUNICIPAL        | Metro Nashville & Davidson  | 1.007  | 07/01/16  |           |           |       | 0.00                | 10,070.00                   | 10,070.00    |                         |     |     |
| 07/15/16      | 07/15/16  | 45462TDY5 | MUNICIPAL        | IN Bond Bk Rev              | 1.057  | 01/15/17  |           |           |       | 0.00                | 23,544.68                   | 23,544.68    |                         |     |     |
| 07/29/16      | 07/29/16  | 3135G0G31 | AGCY CALL        | FNMA                        | 1.200  | 01/29/19  |           |           |       | 0.00                | 90,000.00                   | 90,000.00    |                         |     |     |
| 08/01/16      | 08/01/16  | 14329NDR2 | MUNICIPAL        | City of Carmel, IN Redev Au | 0.990  | 08/01/16  |           |           |       | 0.00                | 10,667.25                   | 10,667.25    |                         |     |     |
| 08/01/16      | 08/01/16  | 14329NDS0 | MUNICIPAL        | City of Carmel, IN Redev Au | 1.188  | 02/01/17  |           |           |       | 0.00                | 16,008.30                   | 16,008.30    |                         |     |     |
| 08/01/16      | 08/01/16  | 14329NDT8 | MUNICIPAL        | City of Carmel, IN Redev Au | 1.238  | 08/01/17  |           |           |       | 0.00                | 17,362.95                   | 17,362.95    |                         |     |     |
| 08/01/16      | 08/01/16  | 35824NCE7 | MUNICIPAL        | Fresno Cty CA Fina Auth Le  | 3.000  | 08/01/16  |           |           |       | 0.00                | 29,325.00                   | 29,325.00    |                         |     |     |
| 08/01/16      | 08/01/16  | 661334DR0 | MUNICIPAL        | N Orange Cty CA CC Dist     | 1.240  | 08/01/17  |           |           |       | 0.00                | 26,350.00                   | 26,350.00    |                         |     |     |
| 08/01/16      | 08/01/16  | 796720JG6 | MUNICIPAL        | San Bernardino CA Cmty Cli  | 1.686  | 08/01/17  |           |           |       | 0.00                | 10,537.50                   | 10,537.50    |                         |     |     |
| 09/01/16      | 09/01/16  | 67868UDN0 | MUNICIPAL        | OK Cty Fina Auth Ed Rev     | 4.000  | 03/01/18  |           |           |       | 0.00                | 93,000.00                   | 93,000.00    |                         |     |     |
| 09/26/16      | 09/26/16  | 730146AU1 | MUNICIPAL        | PMA Levy & Aid WI           | 1.000  | 09/26/16  |           |           |       | 0.00                | 79,750.00                   | 79,750.00    |                         |     |     |
| 09/27/16      | 09/27/16  | 3136G1GJ2 | AGCY CALL        | FNMA                        | 0.850  | 06/27/17  |           |           |       | 0.00                | 85,000.00                   | 85,000.00    |                         |     |     |
| Total for:    | Income Pa | vments    |                  |                             |        |           |           |           |       | 0.00                | 619,469,30                  | 619.469.30   |                         |     |     |

# Changes in Book and Market Values

| CUSIP                  | Security Type        | Security Description                       | 06/30/16<br>Book Value | Cost of<br>Purchases | Maturities /<br>Calls / Sales | Amortization /<br>Accretion | Realized<br>Gain/(Loss) | 09/30/16<br>Book Value | 06/30/16<br>Market Value | 09/30/16<br>Market Value | Change in<br>Mkt Value |
|------------------------|----------------------|--|------------------------|----------------------|-------------------------------|-----------------------------|-------------------------|------------------------|--------------------------|--------------------------|------------------------|
| Debt Service Fu        | und                  |  |                        |                      |                               |                             |                         |                        |                          |                          | -                      |
| BBT-PTHOU<br>CB-PORHOU | BANK DEP<br>BANK DEP | BB&T<br>Citibank                           | 32,559,326.39<br>0.00  | 1,106,033.25<br>0.00 | 0.00<br>0.00                  | 0.00<br>0.00                | 0.00<br>0.00            | 33,665,359.64<br>0.00  | 32,559,326.39<br>0.00    | 33,665,359.64<br>0.00    | 1,106,033.25<br>0.00   |
| Total for Debt         | Service Fund         |  | 32,559,326.39          | 1,106,033.25         | 0.00                          | 0.00                        | 0.00                    | 33,665,359.64          | 32,559,326.39            | 33,665,359.64            | 1,106,033.25           |
| General Fund           |                      |  |                        |                      |                               |                             |                         |                        |                          |                          |                        |
| BBT-PTHOU              | BANK DEP             | BB&T                                       | 46,929,542.06          | 10,276,862.74        | (5,423,818.54)                | 0.00                        | 0.00                    | 51,782,586.26          | 46,929,542.06            | 51,782,586.26            | 4,853,044.20           |
| CB-PORHOU              | BANK DEP             | Citibank                                   | 0.00                   | 0.00                 | 0.00                          | 0.00                        | 0.00                    | 0.00                   | 0.00                     | 0.00                     | 0.00                   |
| JPM-PHA                | BANK DEP             | JPM Chase Bk                               | 1,406,926.92           | 86,408.50            | (301,837.51)                  | 0.00                        | 0.00                    | 1,191,497.91           | 1,406,926.92             | 1,191,497.91             | (215,429.01)           |
| 040580GA4              | MUNICIPAL            | AZ School Facilities Board 0.812 07/01/16  | 3,235,000.00           | 0.00                 | (3,235,000.00)                | 0.00                        | 0.00                    | 0.00                   | 3,235,000.00             | 0.00                     | (3,235,000.00)         |
| 34074GDF8              | MUNICIPAL            | FL Hurricane Catastrophe 1.298 07/01/16    | 7,215,000.00           | 0.00                 | (7,215,000.00)                | 0.00                        | 0.00                    | 0.00                   | 7,215,000.00             | 0.00                     | (7,215,000.00)         |
| 592112LG9              | MUNICIPAL            | Metro Nashville & Davidson Cty TN GO 1.00  | 2,000,000.00           | 0.00                 | (2,000,000.00)                | 0.00                        | 0.00                    | 0.00                   | 2,000,000.00             | 0.00                     | (2,000,000.00)         |
| 22533TGN0              | CP - DISC            | Credit Agricole 0.000 07/22/16             | 9,996,004.20           | 0.00                 | (10,000,000.00)               | 3,995.80                    | 0.00                    | 0.00                   | 9,997,640.00             | 0.00                     | (9,997,640.00)         |
| 63873JGN4              | CP - DISC            | Natixis Finance 0.000 07/22/16             | 14,993,918.70          | 0.00                 | (15,000,000.00)               | 6,081.30                    | 0.00                    | 0.00                   | 14,996,355.00            | 0.00                     | (14,996,355.00)        |
| 14329NDR2              | MUNICIPAL            | City of Carmel, IN Redev Auth 0.990 08/01/ | 2,155,000.00           | 0.00                 | (2,155,000.00)                | 0.00                        | 0.00                    | 0.00                   | 2,155,862.00             | 0.00                     | (2,155,862.00)         |
| 35824NCE7              | MUNICIPAL            | Fresno Cty CA Fina Auth Lease Rev 3.000    | 1,957,832.66           | 0.00                 | (1,955,000.00)                | (2,832.66)                  | 0.00                    | 0.00                   | 1,958,055.67             | 0.00                     | (1,958,055.67)         |
| 63873JJP6              | CP - DISC            | Natixis Finance 0.000 09/23/16             | 9,979,116.70           | 0.00                 | (10,000,000.00)               | 20,883.30                   | 0.00                    | 0.00                   | 9,986,000.00             | 0.00                     | (9,986,000.00)         |
| 730146AU1              | MUNICIPAL            | PMA Levy & Aid WI 1.000 09/26/16           | 8,256,224.54           | 0.00                 | (8,250,000.00)                | (6,224.54)                  | 0.00                    | 0.00                   | 8,256,187.50             | 0.00                     | (8,256,187.50)         |
| 20772JKJ0              | MUNICIPAL            | State of CT GO 1.032 10/15/16              | 1,000,000.00           | 0.00                 | 0.00                          | 0.00                        | 0.00                    | 1,000,000.00           | 1,000,950.00             | 1,000,120.00             | (830.00)               |
| 730146AV9              | MUNICIPAL            | PMA Levy & Aid WI 1.000 10/21/16           | 3,002,730.54           | 0.00                 | 0.00                          | (2,242.95)                  | 0.00                    | 3,000,487.59           | 3,001,407.00             | 3,000,000.00             | (1,407.00)             |
| 56108JKU4              | CP - DISC            | Malayan Banking BHD 0.000 10/28/16         | 24,914,055.50          | 4,989,666.67         | 0.00                          | 73,777.83                   | 0.00                    | 29,977,500.00          | 24,940,825.00            | 29,987,610.00            | 5,046,785.00           |
| 59447PN56              | MUNICIPAL            | MI Finance Auth Rev 5.000 11/01/16         | 1,165,060.64           | 0.00                 | 0.00                          | (11,295.48)                 | 0.00                    | 1,153,765.16           | 1,163,121.50             | 1,153,093.50             | (10,028.00)            |
| 443728EF3              | MUNICIPAL            | Hudson Cty NJ Imprv Auth Rev 1.500 11/11   | 10,852,295.56          | 0.00                 | 0.00                          | (18,881.07)                 | 0.00                    | 10,833,414.49          | 10,847,299.50            | 10,828,788.75            | (18,510.75)            |
| 413890DM3              | MUNICIPAL            | Houston Sports Auth Rev 1.324 11/15/16     | 3,770,000.00           | 0.00                 | 0.00                          | 0.00                        | 0.00                    | 3,770,000.00           | 3,772,412.80             | 3,770,452.40             | (1,960.40)             |
| 64985HHZ3              | MUNICIPAL            | NY ST Environti Fac Rev 0.986 11/15/16     | 895,000.00             | 0.00                 | 0.00                          | 0.00                        | 0.00                    | 895,000.00             | 895,008.95               | 894,758.35               | (250.60)               |
| 00280NLR9              | CP - DISC            | Abbey Nat'l N America 0.000 11/25/16       | 19,917,925.00          | 0.00                 | 0.00                          | 51,366.60                   | 0.00                    | 19,969,291.60          | 19,933,980.00            | 19,980,440.00            | 46,460.00              |
| 64966HTM2              | MUNICIPAL            | New York City, NY GO 4.000 12/01/16        | 1,923,631.44           | 0.00                 | 0.00                          | (14,178.86)                 | 0.00                    | 1,909,452.58           | 1,923,997.00             | 1,909,557.00             | (14,440.00)            |
| 476576JX2              | MUNICIPAL            | City of Jersey City, NJ GO 1.500 12/09/16  | 10,021,756.80          | 0.00                 | 0.00                          | (12,432.50)                 | 0.00                    | 10,009,324.30          | 10,018,100.00            | 10,005,800.00            | (12,300.00)            |
| 702725VF6              | MUNICIPAL            | Passaic Cty, NJ GO 1.500 12/13/16          | 13,000,578.07          | 0.00                 | 0.00                          | (16,987.84)                 | 0.00                    | 12,983,590.23          | 13,010,531.25            | 12,984,189.18            | (26,342.07)            |
| 22533TMP8              | CP - DISC            | Credit Agricole 0.000 12/23/16             | 9,948,715.30           | 0.00                 | 0.00                          | 26,961.10                   | 0.00                    | 9,975,676.40           | 9,954,780.00             | 9,980,730.00             | 25,950.00              |
| 89233GMP8              | CP - DISC            | Toyota Mtr Cr 0.000 12/23/16               | 14,928,541.65          | 0.00                 | 0.00                          | 37,566.75                   | 0.00                    | 14,966,108.40          | 14,940,900.00            | 14,975,145.00            | 34,245.00              |
| 45462TDY5              | MUNICIPAL            | IN Bond Bk Rev 1.057 01/15/17              | 4,458,247.47           | 0.00                 | 0.00                          | (1,505.97)                  | 0.00                    | 4,456,741.50           | 4,468,944.15             | 4,460,390.55             | (8,553.60)             |
| 14329NDS0              | MUNICIPAL            | City of Carmel, IN Redev Auth 1.188 02/01/ | 2,695,000.00           | 0.00                 | 0.00                          | 0.00                        | 0.00                    | 2,695,000.00           | 2,704,136.05             | 2,698,799.95             | (5,336.10)             |

# Changes in Book and Market Values (cont.)

|                   |                   | <del>_</del>                               |                        |                      |                               |                             |                         |                        |                          |                          |                        |
|-------------------|-------------------|--|------------------------|----------------------|-------------------------------|-----------------------------|-------------------------|------------------------|--------------------------|--------------------------|------------------------|
| CUSIP             | Security Type     | Security Description                       | 06/30/16<br>Book Value | Cost of<br>Purchases | Maturities /<br>Calls / Sales | Amortization /<br>Accretion | Realized<br>Gain/(Lose) | 09/30/16<br>Book Value | 06/30/16<br>Market Value | 09/30/16<br>Market Value | Change in<br>Mkt Value |
| General Fund      | l e               |  |                        |                      |                               |                             |                         |                        |                          |                          |                        |
| 63873JQ29         | CP - DISC         | Natixis NY 0.000 03/02/17                  | 9,923,750.00           | 0.00                 | 0.00                          | 28,750.00                   | 0.00                    | 9,952,500.00           | 9,925,140.00             | 9,950,700.00             | 25,560.00              |
| 22533TQ33         | CP - DISC         | Credit Agricole 0.000 03/03/17             | 9,926,500.00           | 0.00                 | 0.00                          | 27,600.00                   | 0.00                    | 9,954,100.00           | 9,924,150.00             | 9,951,790.00             | 27,640.00              |
| 791697DC6         | MUNICIPAL         | St. Louis MO Spl Admin Sch Dist 4.000 04/( | 2,040,304.12           | 0.00                 | 0.00                          | (13,377.18)                 | 0.00                    | 2,026,926.94           | 2,045,780.00             | 2,031,120.00             | (14,660.00)            |
| 46640PR39         | CP - DISC         | J.P.Morgan Sec 0.000 04/03/17              | 0.00                   | 14,886,937.50        | 0.00                          | 36,012.45                   | 0.00                    | 14,922,949.95          | 0.00                     | 14,919,060.00            | 14,919,060.00          |
| 443728EH9         | MUNICIPAL         | Hudson Cty NJ Imprv Auth Rev 2.000 04/19   | 12,229,277.76          | 0.00                 | 0.00                          | (28,524.30)                 | 0.00                    | 12,200,753.46          | 12,240,420.44            | 12,194,902.94            | (45,517.50)            |
| 06538BRM7         | CP - DISC         | Bk of Tokyo Mitsubishi NY 0.000 04/21/17   | 0.00                   | 19,838,455.56        | 0.00                          | 39,783.24                   | 0.00                    | 19,878,238.80          | 0.00                     | 19,874,820.00            | 19,874,820.00          |
| 00280NSC5         | CP - DISC         | Abbey Nat'l Treas Srvc 0.000 05/12/17      | 0.00                   | 19,804,211.11        | 0.00                          | 32,875.09                   | 0.00                    | 19,837,086.20          | 0.00                     | 19,838,220.00            | 19,838,220.00          |
| 09659JSC8         | CP - DISC         | BNP Paribas Fortis SA/NY 0.000 05/12/17    | 0.00                   | 14,850,925.00        | 0.00                          | 25,031.30                   | 0.00                    | 14,875,956.30          | 0.00                     | 14,890,800.00            | 14,890,800.00          |
| 3135G0WU3         | AGCY CALL         | FNMA 0.750 05/15/17                        | 35,000,000.00          | 0.00                 | (35,000,000.00)               | 0.00                        | 0.00                    | 0.00                   | 35,006,125.00            | 0.00                     | (35,006,125.00)        |
| 682455AR1         | MUNICIPAL         | County of Oneida NY GO 1.500 05/18/17      | 1,922,450.32           | 0.00                 | 0.00                          | (3,077.69)                  | 0.00                    | 1,919,372.63           | 1,923,328.17             | 1,917,285.57             | (6,042.60)             |
| 187468JG9         | MUNICIPAL         | Clinton Cty NY BANS 2.500 06/09/17         | 10,139,329.00          | 0.00                 | 0.00                          | (37,099.50)                 | 0.00                    | 10,102,229.50          | 10,141,500.00            | 10,087,500.00            | (54,000.00)            |
| 63873JTP5         | CP - DISC         | Natixis NY 0.000 06/23/17                  | 0.00                   | 24,750,614.58        | 0.00                          | 3,708.42                    | 0.00                    | 24,754,323.00          | 0.00                     | 24,743,225.00            | 24,743,225.00          |
| 3136G1GJ2         | AGCY CALL         | FNMA 0.850 06/27/17                        | 20,000,000.00          | 0.00                 | (20,000,000.00)               | 0.00                        | 0.00                    | 0.00                   | 20,031,620.00            | 0.00                     | (20,031,620.00)        |
| 14329NDT8         | MUNICIPAL         | City of Carmel, IN Redev Auth 1.238 08/01/ | 2,805,000.00           | 0.00                 | 0.00                          | 0.00                        | 0.00                    | 2,805,000.00           | 2,820,340.55             | 2,811,535.65             | (8,804.90)             |
| 661334DR0         | MUNICIPAL         | N Orange Cty CA CC Dist 1.240 08/01/17     | 4,250,000.00           | 0.00                 | 0.00                          | 0.00                        | 0.00                    | 4,250,000.00           | 4,285,317.50             | 4,271,462.50             | (13,855.00)            |
| 796720JG6         | MUNICIPAL         | San Bernardino CA Cmty Clg 1.686 08/01/1   | 1,250,000.00           | 0.00                 | 0.00                          | 0.00                        | 0.00                    | 1,250,000.00           | 1,258,007.50             | 1,255,337.50             | (2,670.00)             |
| 094171JD8         | MUNICIPAL         | Township of Bloomfield, NJ GO 1.500 08/04  | 0.00                   | 1,076,759.68         | 0.00                          | (745.33)                    | 0.00                    | 1,076,014.35           | 0.00                     | 1,077,263.52             | 1,077,263.52           |
| 67868UDN0         | MUNICIPAL         | OK Cty Fina Auth Ed Rev 4.000 03/01/18     | 4,849,216.14           | 0.00                 | 0.00                          | (29,579.86)                 | 0.00                    | 4,819,636.28           | 4,889,056.50             | 4,837,534.50             | (51,522.00)            |
| 442368KU9         | MUNICIPAL         | Houston TX Cmty Clg Rev 1.860 04/15/18     | 0.00                   | 1,314,204.85         | 0.00                          | (1,250.12)                  | 0.00                    | 1,312,954.73           | 0.00                     | 1,312,197.60             | 1,312,197.60           |
| 3134G43V8         | AGCY CALL         | FHLMC 1.050 05/15/18                       | 25,000,000.00          | 0.00                 | 0.00                          | 0.00                        | 0.00                    | 25,000,000.00          | 25,005,750.00            | 25,002,100.00            | (3,650.00)             |
| 3135G0XG3         | AGCY CALL         | FNMA 1.000 05/21/18                        | 19,992,325.40          | 0.00                 | 0.00                          | 1,007.60                    | 0.00                    | 19,993,333.00          | 20,003,640.00            | 20,000,540.00            | (3,100.00)             |
| 3135G0G31         | AGCY CALL         | FNMA 1.200 01/29/19                        | 14,969,955.30          | 0.00                 | 0.00                          | 2,872.65                    | 0.00                    | 14,972,827.95          | 15,003,135.00            | 14,995,335.00            | (7,800.00)             |
| 341271AA2         | MUNICIPAL         | FL SBA Rev 2.163 07/01/19                  | 10,205,498.90          | 0.00                 | 0.00                          | (16,815.00)                 | 0.00                    | 10,188,683.90          | 10,263,800.00            | 10,187,300.00            | (76,500.00)            |
| Total for Ger     | eral Fund         |  | 415,121,710.69         | 111,875,046.19       | (120,535,656.05)              | 201,222.58                  | 0.00                    | 406,662,323.41         | 415,480,073.01           | 406,753,988.63           | (8,726,084.38)         |
| Promotion &       | Development Fund  | 174  |                        |                      |                               |                             |                         |                        |                          |                          |                        |
| BBT-PTHOU         | BANK DEP          | BB&T                                       | 3,722,648.28           | 773,996.63           | (495,573.18)                  | 0.00                        | 0.00                    | 4,001,071.73           | 3,722,648.28             | 4,001,071.73             | 278,423.45             |
| CB-PORHOU         | BANK DEP          | Citibank                                   | 0.00                   | 0.00                 | 0.00                          | 0.00                        | 0.00                    | 0.00                   | 0.00                     | 0.00                     | 0.00                   |
| Total for Pro     | motion & Develop  | ment Fund 74                               | 3,722,648.28           | 773,996.63           | (495,573.18)                  | 0.00                        | 0.00                    | 4,001,071.73           | 3,722,648.28             | 4,001,071.73             | 278,423.45             |
| Total for Port of | f Houston Authori | ity  | 451,403,685.36         | 113,755,076.07       | (121,031,229.23)              | 201,222.58                  | 0.00                    | 444,328,754.78         | 451,762,047.68           | 444,420,420.00           | (7,341,627.68)         |

# **Investment Income**

## **Quarter Ended September 30, 2016**

| CUSIP         | Security Type  | Security Description                                | Beg. Accrued | Interest Earned | Interest Rec'd /<br>Sold / Matured | Interest Purchased | Ending Accrued | Disc Accr /<br>Prem Amort | Net Income |
|---------------|----------------|---|--------------|-----------------|------------------------------------|--------------------|----------------|---------------------------|------------|
| Debt Service  | Fund           |   |              |                 |                                    |                    |                |                           |            |
| BBT-PTHOU     | BANK DEP       | BB&T  | 0.00         | 28,247.96       | 28,247.96                          | 0.00               | 0.00           | 0.00                      | 28,247.96  |
| Total for Deb | t Service Fund |   | 0.00         | 28,247.96       | 28,247.96                          | 0.00               | 0.00           | 0.00                      | 28,247.96  |
| General Fund  | l .            |   |              |                 |                                    |                    |                |                           |            |
| BBT-PTHOU     | BANK DEP       | BB&T  | 0.00         | 40,334.90       | 40,334.90                          | 0.00               | 0.00           | 0.00                      | 40,334.90  |
| 040580GA4     | MUNICIPAL      | AZ School Facilities Board 0.812 07/01/16           | 13,134.10    | 0.00            | 13,134.10                          | 0.00               | 0.00           | 0.00                      | 0.00       |
| 34074GDF8     | MUNICIPAL      | FL Hurricane Catastrophe 1.298 07/01/16             | 46,825.35    | 0.00            | 46,825.35                          | 0.00               | 0.00           | 0.00                      | 0.00       |
| 592112LG9     | MUNICIPAL      | Metro Nashville & Davidson Cty TN GO 1.007 07/01/16 | 10,070.00    | 0.00            | 10,070.00                          | 0.00               | 0.00           | 0.00                      | 0.00       |
| 22533TGN0     | CP - DISC      | Credit Agricole 0.000 07/22/16                      | 0.00         | 0.00            | 0.00                               | 0.00               | 0.00           | 3,995.80                  | 3,995.80   |
| 63873JGN4     | CP - DISC      | Natixis Finance 0.000 07/22/16                      | 0.00         | 0.00            | 0.00                               | 0.00               | 0.00           | 6,081.30                  | 6,081.30   |
| 14329NDR2     | MUNICIPAL      | City of Carmel, IN Redev Auth 0.990 08/01/16        | 8,889.38     | 1,777.87        | 10,667.25                          | 0.00               | 0.00           | 0.00                      | 1,777.87   |
| 35824NCE7     | MUNICIPAL      | Fresno Cty CA Fina Auth Lease Rev 3.000 08/01/16    | 24,437.50    | 4,887.50        | 29,325.00                          | 0.00               | 0.00           | (2,832.66)                | 2,054.84   |
| 63873JJP6     | CP - DISC      | Natixis Finance 0.000 09/23/16                      | 0.00         | 0.00            | 0.00                               | 0.00               | 0.00           | 20,883.30                 | 20,883.30  |
| 730146AU1     | MUNICIPAL      | PMA Levy & Aid WI 1.000 09/26/16                    | 60,270.83    | 19,479.17       | 79,750.00                          | 0.00               | 0.00           | (6,224.54)                | 13,254.63  |
| 20772JKJ0     | MUNICIPAL      | State of CT GO 1.032 10/15/16                       | 2,178.67     | 2,580.00        | 0.00                               | 0.00               | 4,758.67       | 0.00                      | 2,580.00   |
| 730146AV9     | MUNICIPAL      | PMA Levy & Aid WI 1.000 10/21/16                    | 21,916.67    | 7,500.00        | 0.00                               | 0.00               | 29,416.67      | (2,242.95)                | 5,257.05   |
| 56108JKU4     | CP - DISC      | Malayan Banking BHD 0.000 10/28/16                  | 0.00         | 0.00            | 0.00                               | 0.00               | 0.00           | 73,777.83                 | 73,777.83  |
| 59447PN56     | MUNICIPAL      | MI Finance Auth Rev 5.000 11/01/16                  | 9,583.33     | 14,375.00       | 0.00                               | 0.00               | 23,958.33      | (11,295.48)               | 3,079.52   |
| 443728EF3     | MUNICIPAL      | Hudson Cty NJ Imprv Auth Rev 1.500 11/11/16         | 103,288.54   | 40,593.75       | 0.00                               | 0.00               | 143,882.29     | (18,881.07)               | 21,712.68  |
| 413890DM3     | MUNICIPAL      | Houston Sports Auth Rev 1.324 11/15/16              | 6,378.00     | 12,478.70       | 0.00                               | 0.00               | 18,856.70      | 0.00                      | 12,478.70  |
| 64985HHZ3     | MUNICIPAL      | NY ST Environment Fac Rev 0.986 11/15/16            | 1,127.60     | 2,206.18        | 0.00                               | 0.00               | 3,333.78       | 0.00                      | 2,206.18   |
| 00280NLR9     | CP - DISC      | Abbey Nat'l N America 0.000 11/25/16                | 0.00         | 0.00            | 0.00                               | 0.00               | 0.00           | 51,366.60                 | 51,366.60  |
| 64966HTM2     | MUNICIPAL      | New York City, NY GO 4.000 12/01/16                 | 6,333.33     | 19,000.00       | 0.00                               | 0.00               | 25,333.33      | (14,178.86)               | 4,821.14   |
| 476576JX2     | MUNICIPAL      | City of Jersey City, NJ GO 1.500 12/09/16           | 83,333.33    | 37,500.00       | 0.00                               | 0.00               | 120,833.33     | (12,432.50)               | 25,067.50  |
| 702725VF6     | MUNICIPAL      | Passaic Cty, NJ GO 1.500 12/13/16                   | 106,462.08   | 48,637.50       | 0.00                               | 0.00               | 155,099.58     | (16,987.84)               | 31,649.66  |
| 22533TMP8     | CP - DISC      | Credit Agricole 0.000 12/23/16                      | 0.00         | 0.00            | 0.00                               | 0.00               | 0.00           | 26,961.10                 | 26,961.10  |
| 89233GMP8     | CP - DISC      | Toyota Mtr Cr 0.000 12/23/16                        | 0.00         | 0.00            | 0.00                               | 0.00               | 0.00           | 37,566.75                 | 37,566.75  |
| 45462TDY5     | MUNICIPAL      | IN Bond Bk Rev 1.057 01/15/17                       | 21,713.42    | 11,772.35       | 23,544.68                          | 0.00               | 9,941.09       | (1,505.97)                | 10,266.38  |
| 14329NDS0     | MUNICIPAL      | City of Carmel, IN Redev Auth 1.188 02/01/17        | 13,340.25    | 8,004.15        | 16,008.30                          | 0.00               | 5,336.10       | 0.00                      | 8,004.15   |
| 63873JQ29     | CP - DISC      | Natixis NY 0.000 03/02/17                           | 0.00         | 0.00            | 0.00                               | 0.00               | 0.00           | 28,750.00                 | 28,750.00  |
| 22533TQ33     | CP - DISC      | Credit Agricole 0.000 03/03/17                      | 0.00         | 0.00            | 0.00                               | 0.00               | 0.00           | 27,600.00                 | 27,600.00  |
| 791697DC6     | MUNICIPAL      | St. Louis MO Spl Admin Sch Dist 4.000 04/01/17      | 20,000.00    | 20,000.00       | 0.00                               | 0.00               | 40,000.00      | (13,377.18)               | 6,622.82   |
|               |                |   |              |                 |                                    |                    |                |                           |            |

# Investment Income (cont.)

## **Quarter Ended September 30, 2016**

| CUSIP          | Security Type      | Security Description                         | Beg. Accrued | Interest Earned | Interest Rec'd /<br>Sold / Matured | Interest Purchased | Ending Accrued | Disc Accr /<br>Prem Amort | Net Income   |
|----------------|--------------------|--|--------------|-----------------|------------------------------------|--------------------|----------------|---------------------------|--------------|
| General Fund   |                    |  |              |                 |                                    |                    |                |                           |              |
| 46640PR39      | CP - DISC          | J.P.Morgan Sec 0.000 04/03/17                | 0.00         | 0.00            | 0.00                               | 0.00               | 0.00           | 36,012.45                 | 36,012.45    |
| 443728EH9      | MUNICIPAL          | Hudson Cty NJ Imprv Auth Rev 2,000 04/19/17  | 48,552.00    | 60,690.00       | 0.00                               | 0.00               | 109,242.00     | (28,524.30)               | 32,165.70    |
| 06538BRM7      | CP - DISC          | Bk of Tokyo Mitsubishi NY 0.000 04/21/17     | 0.00         | 0.00            | 0.00                               | 0.00               | 0.00           | 39,783,24                 | 39,783.24    |
| 00280NSC5      | CP - DISC          | Abbey Natl Treas Srvc 0.000 05/12/17         | 0.00         | 0.00            | 0.00                               | 0.00               | 0.00           | 32,875.09                 | 32,875.09    |
| 09659JSC8      | CP - DISC          | BNP Paribas Fortis SA/NY 0.000 05/12/17      | 0.00         | 0.00            | 0.00                               | 0.00               | 0.00           | 25,031.30                 | 25,031.30    |
| 3135G0WU3      | AGCY CALL          | FNMA 0.750 05/15/17                          | 33,541.67    | 32,083.33       | 65,625.00                          | 0.00               | 0.00           | 0.00                      | 32,083.33    |
| 682455AR1      | MUNICIPAL          | County of Oneida NY GO 1.500 05/18/17        | 3,424.97     | 7,168.54        | 0.00                               | 0.00               | 10,593.51      | (3,077.69)                | 4,090.85     |
| 187468JG9      | MUNICIPAL          | Clinton Cty NY BANS 2.500 06/09/17           | 14,583.33    | 62,500.00       | 0.00                               | 0.00               | 77,083.33      | (37,099.50)               | 25,400.50    |
| 63873JTP5      | CP - DISC          | Natixis NY 0.000 06/23/17                    | 0.00         | 0.00            | 0.00                               | 0.00               | 0.00           | 3,708.42                  | 3,708.42     |
| 3136G1GJ2      | AGCY CALL          | FNMA 0.850 06/27/17                          | 44,388.89    | 40,611.11       | 85,000.00                          | 0.00               | 0.00           | 0.00                      | 40,611.11    |
| 14329NDT8      | MUNICIPAL          | City of Carmel, IN Redev Auth 1.238 08/01/17 | 14,469.13    | 8,681.47        | 17,362.95                          | 0.00               | 5,787.65       | 0.00                      | 8,681.47     |
| 661334DR0      | MUNICIPAL          | N Orange Cty CA CC Dist 1.240 08/01/17       | 21,958.33    | 13,175.00       | 26,350.00                          | 0.00               | 8,783.33       | 0.00                      | 13,175.00    |
| 796720JG6      | MUNICIPAL          | San Bernardino CA Cmty Clg 1.686 08/01/17    | 8,781.25     | 5,268.75        | 10,537.50                          | 0.00               | 3,512.50       | 0.00                      | 5,268.75     |
| 094171JD8      | MUNICIPAL          | Township of Bloomfield, NJ GO 1.500 08/04/17 | 0.00         | 2,501.33        | 0.00                               | 0.00               | 2,501.33       | (745.33)                  | 1,756.00     |
| 67868UDN0      | MUNICIPAL          | OK Cty Fina Auth Ed Rev 4.000 03/01/18       | 62,000.00    | 46,500.00       | 93,000.00                          | 0.00               | 15,500.00      | (29,579.86)               | 16,920.14    |
| 442368KU9      | MUNICIPAL          | Houston TX Cmty Clg Rev 1.860 04/15/18       | 0.00         | 2,609.42        | 0.00                               | (8,497.36)         | 11,106.78      | (1,250.12)                | 1,359.30     |
| 3134G43V8      | AGCY CALL          | FHLMC 1.050 05/15/18                         | 33,541.67    | 65,625.00       | 0.00                               | 0.00               | 99,166.67      | 0.00                      | 65,625.00    |
| 3135G0XG3      | AGCY CALL          | FNMA 1.000 05/21/18                          | 22,222.22    | 50,000.00       | 0.00                               | 0.00               | 72,222.22      | 1,007.60                  | 51,007.60    |
| 3135G0G31      | AGCY CALL          | FNMA 1.200 01/29/19                          | 76,000.00    | 45,000.00       | 90,000.00                          | 0.00               | 31,000.00      | 2,872.65                  | 47,872.65    |
| 341271AA2      | MUNICIPAL          | FL SBA Rev 2.163 07/01/19                    | 67,894.17    | 54,075.00       | 67,894.17                          | 0.00               | 54,075.00      | (16,815.00)               | 37,260.00    |
| Total for Gene | eral Fund          |  | 1,010,640.01 | 787,616.02      | 725,429.20                         | (8,497.36)         | 1,081,324.19   | 201,222.58                | 988,838.60   |
| Promotion & D  | evelopment Fund 7  | 4  |              |                 |                                    |                    |                |                           |              |
| BBT-PTHOU      | BANK DEP           | BB&T   | 0.00         | 3,467.67        | 3,467.67                           | 0.00               | 0.00           | 0.00                      | 3,467.67     |
| Total for Pron | notion & Developme | ent Fund 74                                  | 0.00         | 3,467.67        | 3,467.67                           | 0.00               | 0.00           | 0.00                      | 3,467.67     |
| Total for Port | of Houston Authori | hv   | 1,010,640.01 | 819,331.65      | 757.144.83                         | (8.497.36)         | 1.081.324.19   | 201,222.58                | 1,020,554,23 |

# **Compliance**

## Requirement

## 4.6 Maturity

- Weighted average maturity excluding construction, debt service and bond reserve funds < = 2 years</li>
- Bond reserve funds < = maturity date of the bonds
- Operating funds < = 5 years,</li>
   Debt service funds < = 1 year, and</li>
   Construction funds < = 5 years</li>

## 4.7 Diversification

- Avoid undue concentration of assets by staggering maturities
- Select maturities to provide stability of income and reasonable liquidity

## **Actual Performance**

## 4.6 Maturity

- Compliant (weighted average days to call of 127 days, and weighted average final maturity of 210 days)
- Compliant (no investments in bond reserve funds currently)
- Compliant (operating and construction funds mature in less than 5 years; debt service funds invested in overnight bank deposits)

## 4.7 Diversification

- Compliant (maturities through Jul 2019, with some call dates through Nov 2016)
- Compliant (\$90.6 million in overnight bank deposits, and \$190.0 million in CP maturing within 270 days)

# Compliance (cont.)

#### **Requirement**

## 4.7 Diversification Limitations

- No more than 40% of the portfolio (excluding major capex, debt service, bond reserve and capitalized interest) invested beyond 24 months
- Average maturity of portfolio shall not exceed two years
- Maximum 25% of portfolio invested in time deposits of a single issuer
- Maximum 20% of portfolio invested in a single municipal or Commercial Paper issuer
- Maximum 30% of portfolio invested in a single Federal agency issuer

#### **Actual Performance**

## **4.7 Diversification Limitations**

- Compliant (only 6% of the portfolio is invested beyond 24 months)
- Compliant (weighted average final maturity of 210 days, or 127 days to the call/put dates)
- Compliant (there are no investments in time deposits or CD's presently)
- Compliant (highest concentration for any single CP issuer is currently 9% of the portfolio)
- Compliant (highest concentration is 8% in FNMA)

# **Glossary**

- Funds
- Terms
- Investment Types

#### **Glossary - Funds**

**Bond Reserve Fund** 

A restricted fund where monies are set aside to meet covenants under revenue bond indentures, and the total amount is typically equivalent to the one year average of principal and interest due on all outstanding revenue bonds.

**Construction Fund** 

A restricted fund where proceeds of bond issuances are designated for construction projects, and which may be invested in longer-dated maturities structured to meet the timing of the construction projects.

**Debt Service Fund** 

Also referred to as an Interest and Redemption ("I&R") Fund, as monies in this fund are used to cover principal and interest payments due on our outstanding General Obligations tax bonds. Monies are received from the Harris County Tax Assessor-Collector representing ad valorem taxes levied and collected annually from Harris County taxpayers, net of collection fees. Any shortfalls due to timing differences may be met from temporary transfers from the Operating Fund, but Harris County should be contacted to resolve the issue.

**General Fund** 

An unrestricted fund.

**General Obligations Fund**  Another term for a Construction Fund which is funded from proceeds of General Obligations bond issuances.

**Operating Fund** 

A highly liquid General Fund used to meet current spending needs.

P & D Fund #74

The Promotion and Development Fund was created by action of the Port Commission in accordance with Section 60.201 of the Texas Water Code, and is maintained pursuant to Section 5007.219 of the Texas Special District Local Laws Code. A navigation district may set aside up to 5% of gross income from operations to pay expenses connected with (1) any activity or matter incidental to the advertising, development, or promotion of the district or its ports, waterways, harbors or terminals; (2) furthering the general welfare of the district and its facilities; and/or (3) the betterment of the district's relations with steamship and rail lines, shippers, governmental officials, or others interested in ports, waterways, harbors or terminals. The P&D Fund has been audited by the State Auditor's Office in the past and found to be in compliance with the statutes. On an ongoing basis, the Port Authority's Internal Audit department monitors the P&D Fund for compliance with statutory and internal policy requirements.

#### **Glossary - Terms**

**Basis Points** One basis point is equal to 0.01% per annum. One hundred basis

points is the equivalent of 1.00% per annum.

**Book Value** The cost basis of an investment, plus or minus any discount or

premium paid.

**Bullet Maturity** An investment with no (further) calls or put options prior to the final

maturity date.

**Call or Call Option** An instrument which may be "called" (i.e., redeemed) at the option of

the issuer.

**Coupon Rate** The interest rate specified in the debt instrument.

**Discount** The difference between the par value of an investment and the price at

which it is issued, when issued at a price below par.

**Effective Maturity** The date used in place of the final stated maturity date of a security

issued with call, put or prepayment features. Effective maturity takes into consideration the effect of such optional call, put or prepayment dates relative to the prevailing interest rate environment. For example, during periods of declining interest rates, bonds with call features tend to have shorter lifespans as the issuers have opportunity to refinance

those bonds at lower rates.

**Effective Rate** Another term for Yield.

**Face Value** Another term for Par Value.

**In the Money** For a callable security, when the market price is greater than the call

price, it is referred to as "in the money", indicating that the holder of the security should be able to sell the security at a premium (i.e., profit) as it is worth more than comparable securities or investments

available at that time.

Market Price or Market Value

The price a willing buyer is willing to pay for an instrument.

**Muni or Municipal** A debt security (bond or note) issued by a State, local government,

political subdivision or municipality.

Par Value The face amount or principal amount of an investment which the

borrower agrees to repay at maturity and the amount on which interest

payments are based. Par is often shown as a price of 100.00.

**Premium** The difference between the par value of an investment and the price at

which it is issued, when issued at a price above par.

**Put or Put Option** An instrument which may be "put" back to the issuer (i.e., redeemed)

at the option of the holder.

**Stated Rate** Another term for Coupon Rate.

**Step Up or Step Note** Investments which offer one or more increases in the Coupon Rate if

the instruments are not called by specific date(s).

**Swap Transaction** Exchanging one security or investment for another. This may include

selling a security and purchasing another security that may have similar or different features (e.g., principal amount, call features, final

maturity date, etc.).

Yield, YTW, YTM The true interest rate (i.e., total interest received divided by the cost of

the investment) on an annualized basis, often expressed as "Yield to

Worst (call/put date)" and "Yield to Maturity".

#### **Glossary – Investment Types**

**Abbey Nat'l N America** CP notes issued by Abbey National North America LLC, a

Delaware limited liability company, guaranteed by parent

company Santander UK plc

**AGCY** Federal agency paper (may be callable, have bullet maturity

and/or offer "step up" in interest rate)

**AGCY CALL** Federal agency paper, callable at the agency's option

**BANK DEP** Bank deposit (generally collateralized or insured by FDIC)

**BB&T** Branch Banking and Trust Company

**Bk of Tokyo Mitsubishi** CP notes issued by Bank of Tokyo-Mitsubishi UFJ, Ltd.,

New York Branch

Citibank or Citi Citibank, N.A.

**CMO** Collateralized Mortgage Obligations

**CP** Commercial Paper

**CP-DISC or DCP** Commercial Paper purchased at a discount

**CRAGRICNA or** CP notes issued by Credit Agricole North America, Inc, a

Credit Agricole Delaware corporation, guaranteed by Credit Agricole

Corporate and Investment Bank, a multinational French

banking institution

**Deutsche Bk or DBKFIN** CP notes issued by Deutsche Bank Financial LLC, a Delaware

limited liability company, guaranteed by Deutsche Bank AG

New York Branch

**FAMC or Farmer Mac** Federal Agriculture Mortgage Corporation

FCAR Owner Trust CP notes backed by Ford Motor retail sale contracts

**FDIC** Federal Deposit Insurance Corporation

FFCB Federal Farm Credit Bureau

**FHLB** Federal Home Loan Bank

**FHLMC or Freddie Mac** Federal Home Loan Mortgage Corporation

**FMCC** Ford Motor Credit Company

**FNMA or Fannie Mae** Federal National Mortgage Association

**FSN** FHLMC Step Note

**GMAC** General Motors Acceptance Corp.

**GO or GOB** General Obligation Bond

**ING Funding LLC** CP notes issued by ING (U.S.) Funding LLC, a Delaware

limited liability company, guaranteed by ING Bank N.V., one

of the world's largest financial institutions

JPM Chase Bk JPMorgan Chase Bank

**LGIP** Local Government Investment Pool (e.g., TexSTAR, TexPool,

TexPool Prime)

Malayan Banking BHD CP issued by Malayan Banking Berhad, New York Branch,

which are guaranteed by a letter of credit from Wells Fargo

Bank, N.A.

MM or MMF Money Market Fund

Muni or Municipal Notes, bonds and other debt obligations issued by

municipalities, state and local governments

Natixis Finance CP notes issued by Natixis U.S. Finance Company, LLC, a

Delaware limited liability company, guaranteed by Natixis, a

French banking institution

PMA WI Levy Aid Taxable Note Participations issued under the Wisconsin PMA

Levy and Aid Participation Notes Program, payable from taxes

and other revenues of participating school districts

**Rev** Revenue bonds

SLMA or Sallie Mae Student Loan Marketing Association

**Societe Generale** CP notes issued by Societe Generale North

America, Inc., a Delaware limited liability company,

guaranteed by Societe Generale, a multinational French

banking institution, also known as "Soc Gen"

**TexPool Prime** A local government investment pool

**TexSTAR** A local government investment pool

**Toyota Mtr Cr** Toyota Motor Credit Corporation

**USTB** U.S. Treasury Bill

**USTN** U.S. Treasury Note