# Port of Houston Authority Investment Report





For the Quarter Ended June 30, 2019

# Table of Contents

•	Certification	3
•	Executive Summary	4
•	Investments	
	<ul> <li>Detail of Investment Holdings</li> </ul>	7
	<ul> <li>Investment Transactions</li> </ul>	9
	<ul> <li>Changes in Book and Market Values</li> </ul>	10
	<ul> <li>Investment Income</li> </ul>	12
•	Compliance	14
•	Glossary	16
	Distribution	
	Commissioners (7) R. Guenther	
	T. Heidt	

# Certification

The undersigned have prepared this report for the Port of Houston Authority ("Port Houston") and certify that investment transactions entered into during the quarter ended June 30, 2019 were made in compliance with Port Houston's Investment Policy and Chapter 2256 of the Texas Government Code (the "Public Funds Investment Act" or "PFIA"), which states: "Not less than quarterly, the investment officer shall prepare and submit to the governing body of the entity a written report of the investment transactions for all funds covered by this chapter for the preceding reporting period." The report includes the disclosures required by the Policy and the PFIA. To the extent possible, market prices have been obtained from independent pricing sources.

Ramon Yí

Roland E. Gonzalez

Ramon Yi Senior Director, Treasury Roland E. Gonzalez Director, Treasury

August 5, 2019

# **Executive Summary**

- Port Houston continues to follow a conservative investment strategy, with the following objectives, in order of priority
  - Preservation and safety of principal
  - Liquidity
  - Yield
- Total Cash and Investments\* at June 30, 2019:
  - General and Operating Funds
     \$ 476.5 Million
  - Promotion and Development Fund \$ 2.4
  - Debt Service Fund
    \$ 35.6
  - Construction and Bond Funds
    \$ 0.0
    - Total

- \$ 514.5 Million
- Investments at market value, and includes cash in regular bank accounts, some of which may not be considered part of the investment portfolio.
   All bank deposits are fully collateralized, per Texas statutes.

# **Executive Summary (cont.)**

#### Account Summary

		A 1	
Allocat	ion h	V Secu	rity Type
Alloca		y Jecu	ILY IYPE

Beginning	/alues as of 03/31/19	Ending Values as of 06/30/19
Par Value	495,130,779.59	513,722,779.65
Market Value	494,493,670.74	514,532,803.10
Book Value	493,281,326.91	512,594,678.68
Unrealized Gain /(Loss)	1,212,343.83	1,938,124.42
Market Value %	<b>100.25%</b>	<b>100.38%</b>
Weighted Avg. YTW	2.747%	2.632%
Weighted Avg. YTM	2.762%	2.635%

22%

11%

9%

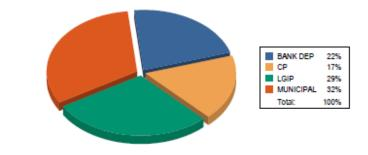
8%

8%

6%

100%

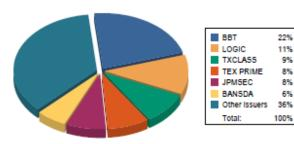
Total:

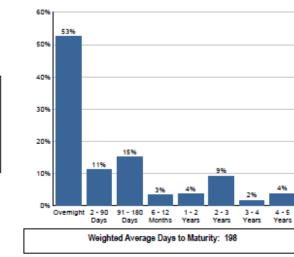


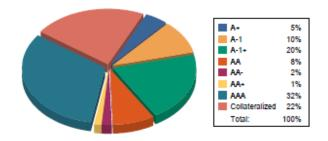
Allocation by Issuer

#### **Maturity Distribution %**

#### **Credit Quality**

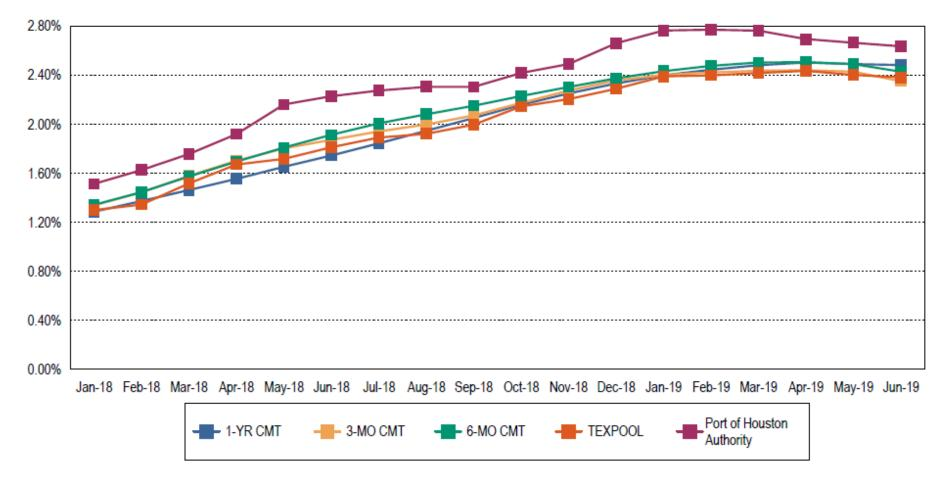






# **Executive Summary (cont.)**

#### **Yield on Investments**



Note 1: CMT stands for Constant Maturity Treasury. This data is published in Federal Reserve Statistical Release H.15 and represents an average of all actively traded Treasury securities having that time remaining until maturity. This is a standard industry benchmark for Treasury securities. The CMT benchmarks are moving averages. The 3-month CMT is the daily average for the previous 3 months, the 6-month CMT is the daily average for the previous 6 months, and the 1-year and 2-year CMT's are the daily averages for the previous 12-months.

Note 2: Benchmark data for TexPool is the monthly average yield.

# Detail of Investment Holdings

### As of June 30, 2019

CUSIP	Settle	Sec. Type	Sec. Description	CPN	Mty Date	Next Call	Call Type	Par Value	Purch Price	Orig Cost	Book Value	Mkt Price	Market Value	Days to Mtv	Days to Call	YTM	YTW
	Date	ood. Type	ooo. Deacription	VEN	mity Date	HOAL Odli	oan rype	Fai VaiU8	11100	ong odat	DOOK VAIUO	11100	market value	to may	to oan	110	
Debt Service Fi	und																
BBT-PTHOU		BANK DEP	BB&T					772.010.27	100.000	772.010.27	772.010.27	100.000	772.010.27	1		2.210	2.210
LOGIC		LGIP	LOGIC					34,832,166.79	100.000	34,832,166,79	34,832,166,79	100.000	34,832,166.79			2.493	
200.0		201	200.0					01,002,100.10		0,,002,100.12	01,002,100.10		01,002,100.12				
Total for Debt	Service Fu	nd						35,604,177.06	100.000	35,604,177.06	35,604,177.06	100.000	35,604,177.06	5 1		2.487	2.487
General Fund																	
BBT-PTHOU		BANK DEP	BB&T					109,860,221.22	100.000	109,860,221.22	109.860.221.22	100.000	109.860.221.22	2 1		2.210	2.210
JPM-PHA		BANK DEP	JPM Chase Bk					14,803.82	100.000	14,803.82	14,803.82	100.000	14,803.82			0.000	
LOGIC		LGIP	LOGIC					23,014,247.85	100.000	23,014,247.85	23,014,247.85	100.000	23,014,247.85			2.493	
TEXPRIME		LGIP	TexPool Prime					41,312,057.70	100.000	41,312,057.70	41,312,057.70	100.000	41,312,057.70	) 1		2.523	2.523
TXCLASS		LGIP	Texas CLASS					47,937,988.20	100.000	47,937,988.20	47,937,988.20	100.000	47,937,988.20	1		2.500	2.500
341271AA2	06/10/16	MUNICIPAL	FL SBA Rev	2.163	07/01/19			10,000,000.00	102.094	10,209,400.00	10,000,000.00	100.000	10,000,000.00	1		1.460	1.460
978828QQ7	07/19/18	MUNICIPAL	Town of Woodbridge, CT	3.000	07/18/19			4,550,000.00	100.388	4,567,654.00	4,550,824.51	100.028	4,551,274.00	18		2.601	2.601
46640QUK5	10/22/18	CP - DISC	J.P.Morgan Sec		07/19/19			15,000,000.00	97.806	14,670,937.50	14,978,062.50	99.862	14,979,289.50	) 19		2.991	2.991
20772JL42	11/06/17	MUNICIPAL	State of CT	2.250	08/01/19			1,000,000.00	100.465	1,004,650.00	1,000,226.59	99.993	999,930.00	32		1.975	1.975
24917DAD5	07/18/18	MUNICIPAL	City & Cty of Denver, CO	1.825	08/01/19			4,450,000.00	99.262	4,417,159.00	4,447,342.10	99.971	4,448,709.50	32		2.551	2.551
655867RV3	07/19/18	MUNICIPAL	City of Norfolk, VA	2.444	08/01/19	Anytime	CONT	1,580,000.00	99.922	1,578,767.60	1,579,900.55	100.004	1,580,063.20	32	5	2.520	2.520
05971SVP4	11/27/18	CP - DISC	Banco Santander SA/NY		08/23/19			15,000,000.00	97.721	14,658,145.83	14,932,645.80	99.629	14,944,326.00	) 54		3.121	3.121
476575P90	04/18/18	MUNICIPAL	Jersey City, NJ GO	5.196	09/01/19			1,000,000.00	103.398	1,033,980.00	1,004,186.97	100.424	1,004,240.00	) 63		2.651	2.651
05971SWD0	12/17/18	CP - DISC	Banco Santander SA/NY		09/13/19			15,000,000.00	97.735	14,660,250.00	14,906,883.30	99.489	14,923,321.50			3.090	3.090
46640QX48	01/07/19	CP - DISC	J.P.Morgan Sec		10/04/19			25,000,000.00	97.829	24,457,187.50	24,809,010.50	99.371	24,842,655.00	96		2.959	2.959
20772JKM3	04/16/18	MUNICIPAL	State of CT	1.896	10/15/19			850,000.00	98,958	841,143.00	848,268,96	99.911	849.243.50	) 107		2.610	2.610
07274MXU4	02/01/19	CP - DISC	Bayerische Landesbank		10/28/19			20,000,000.00	97.964	19,592,763.89	19,819,847.20	99.139	19,827,844.00			2.782	2.782
256309YF6	12/20/18	MUNICIPAL	Dodge City, KS	2.900	12/01/19			4,935,000.00	100.000	4,935,000.00	4.935.000.00	100.044	4,937,171,40	) 154		2.901	2.901
702725D74	12/05/18	MUNICIPAL	Passaic Cty, NJ	3.250	12/04/19			15,000,000.00	100.339	15,050,850.00	15,021,792.90	100.402	15,060,300.00	) 157		2.900	2,900
476576PL1	12/06/18	MUNICIPAL	Jersey City, NJ	3.000	12/06/19			10,000,000.00	100.145	10,014,500.00	10,006,276.70	100.323	10,032,300.00			2.851	2.851
083763SQ6		MUNICIPAL	Bergen Cty, NJ	3.250	12/12/19			1,670,000.00	100.340	1,675,678.00	1,672,551.21	100.363	1,676,062.10			2.900	
06964DAB8		MUNICIPAL	Bartow Cty, GA Dev Auth	2,498	01/01/20			1,075,000.00	99.812	1,072,979.00	1,074,295.99	100.165	1,076,773.75			2.631	2.631
45528UGE5		MUNICIPAL	Indianapolis, IN LPIBB	1.957	01/15/20	Anytime	CONT	3,095,000.00	99.025	3,064,823.75	3.083.928.66	99.886	3,091,471.70		5	2.630	
048506DM8		MUNICIPAL	Atlantic Cty Impry Auth, NJ	4,750	02/26/20	require	00111	5,200,000.00	101.956	5,301,712.00	5,266,879.12	101.591	5,282,732.00			2.740	
682455BB5		MUNICIPAL	Oneida Cty, NY GO	2.106	03/01/20			750,000.00	100.352	752,640.00	750,770.21	99.784	748,380.00			1.950	1.950
443728FF2	03/07/19	MUNICIPAL	Hudson Cty, NJ Imprv Auth	3.500	03/06/20			6,500,000.00	100.679	6,544,135.00	6,530,108.52	100.809	6,552,585.00	250		2.800	2.800

# Detail of Investment Holdings (cont.)

### As of June 30, 2019

CUSIP	Settie Date	Sec. Type	Sec. Description	CPN	Mty Date	Next Call	Call Type	Par Value	Purch Price	Orig Cost	Book Value	Mkt Price	Market Value	Days to Mty	Days to Call	YTM	YTW
General Fund																	
General Fund																	
225489FU2	07/19/18	MUNICIPAL	Creek Cty ISD #33, OK	3.250	07/01/20			2,900,000.00	100.847	2,924,563.00	2,912,608.77	101.058	2,930,682.00	367		2.808	2.808
20772JL59	02/25/19	MUNICIPAL	State of CT	2.500	08/01/20			6,060,000.00	99.330	6,019,398.00	6,029,202.84	100.217	6,073,150.20	398		2.980	2.980
749845UK7	12/20/17	MUNICIPAL	Racine Cty, WI	2.150	12/01/20	12/1/2019	CONT	8,000,000.00	99.744	7,979,520.00	7,989,968.56	99.561	7,964,880.00	520	154	2.240	2.240
06964DAC6	07/26/18	MUNICIPAL	Bartow Cty, GA Dev Auth	2.829	01/01/21			710,000.00	99.949	709,637.90	709,778.91	100.734	715,211.40	551		2.850	2.850
6427137G0	08/27/18	MUNICIPAL	City of New Britain, CT	2.505	03/01/21			805,000.00	99.121	797,924.05	800,250.54	100.702	810,651.10	610		2.870	2.870
341271AB0	05/21/18	MUNICIPAL	FL SBA Rev	2.638	07/01/21	Anytime	CONT	4,975,000.00	98.842	4,917,389.50	4,937,404.57	100.829	5,016,242.75	5 732	5	3.030	3.030
341271AB0	08/09/18	MUNICIPAL	FL SBA Rev	2.638	07/01/21	Anytime	CONT	1,495,000.00	99.001	1,480,064.95	1,484,560.62	100.829	1,507,393.55	5 732	5	3.000	3.000
341271AB0	11/29/18	MUNICIPAL	FL SBA Rev	2.638	07/01/21	Anytime	CONT	6,765,000.00	98.735	6,679,422.75	6,698,364.55	100.829	6,821,081.85	5 732	5	3.150	3.150
341271AB0	02/05/19	MUNICIPAL	FL SBA Rev	2.638	07/01/21	Anytime	CONT	1,875,000.00	99.647	1,868,381.25	1,869,488.34	100.829	1,890,543.75	5 732	5	2.790	2.790
438701M76	06/27/18	MUNICIPAL	Honolulu City & Cty, HI	2.780	07/01/21	Anytime	CONT	1,680,000.00	99.687	1,674,741.60	1,676,458.22	101.478	1,704,830.40	732	5	2.889	2.889
64972HV82	10/25/18	MUNICIPAL	NYC Transitional Fina Auth	3.150	07/15/21			10,000,000.00	99.854	9,985,400.00	9,989,504.00	101.664	10,166,400.00	746		3.203	3.203
447819DX8	08/06/18	MUNICIPAL	Hurst-Euless-Bedford ISD	2.434	08/15/21			1,000,000.00	98.374	983,740.00	988,446.92	100.899	1,008,990.00	777 (		3.000	3.000
20772KAD1	02/26/18	MUNICIPAL	State of CT	2.840	01/15/22			8,000,000.00	98.157	7,852,560.00	7,901,784.56	101.114	8,089,120.00	930		3.348	3.348
20772KAD1	08/15/18	MUNICIPAL	State of CT	2.840	01/15/22			6,305,000.00	98.048	6,181,926.40	6,212,276.34	101.114	6,375,237.70	930		3.450	3.450
20772KAD1	02/11/19	MUNICIPAL	State of CT	2.840	01/15/22			1,000,000.00	99.747	997,470.00	997,803.91	101.114	1,011,140.00	930		2.930	2.930
9433343A8	12/05/17	MUNICIPAL	City of Wausau, WI Rev	3.000	04/01/22	4/1/2020	CONT	3,600,000.00	102.004	3,672,144.00	3,623,644.22	100.645	3,623,220.00	1,006	276	2.508	2.112
9433343M2	12/04/18	MUNICIPAL	City of Wausau, WI	3.450	04/01/23			8,010,000.00	100.000	8,010,000.00	8,010,000.00	102.131	8,180,693.10	1,371		3.451	3.451
09478PAA6	09/18/18	MUNICIPAL	City of Bloomington, MN	3.000	08/01/23	2/1/2020	CONT	3,650,000.00	99.549	3,633,538.50	3,635,965.39	100.545	3,669,892.50	1,493	216	3.101	3.101
09478PAA6	10/04/18	MUNICIPAL	City of Bloomington, MN	3.000	08/01/23	2/1/2020	CONT	500,000.00	99.330	496,650.00	497,127.47	100.545	502,725.00	1,493	216	3.151	3.151
64971QWL3	12/18/18	MUNICIPAL	NYC Transitional Fina Auth	2.710	08/01/23			14,600,000.00	97.489	14,233,394.00	14,273,458.01	102.221	14,924,266.00	1,493		3.300	3.300
Total for Gene	ral Fund							475,724,318.79	99.504	473,341,540.76	474,596,217.82	100.169	476,534,342.24	214		2.648	2.645
Promotion & De	evelopmen	it Fund 74															
BBT-PTHOU		BANK DEP	BB&T					2,394,283.80	100.000	2,394,283.80	2,394,283.80	100.000	2,394,283.80	) 1		2.210	2.210
Total for Prom	otion & De	velopment Fund	74					2,394,283.80	100.000	2,394,283.80	2,394,283.80	100.000	2,394,283.80	) 1		2.210	2.210
Total for Port of	of Houston	Authority						513,722,779.65	99.541	511,340,001.62	512,594,678.68	100.157	514,532,803.10	) 198		2.635	2.632

### **Investment Transactions**

### Quarter Ended June 30, 2019

Trade Date	Settle Date	CUSIP	Security Type	Security Description	Coupon	Mty Date	Call Date	Par Value	Price	Principal Amount	Int Purchased / Received	Totai Amount	Realized Gain / Loss	ΥТМ	YTW
General Fu	ind														
Calls															
04/02/19	04/02/19	3133EJPE3	AGCY CALL	FFCB	2.950	02/15/22	04/02/19	15,000,000.00	100.000	15,000,000.00	57,770.83	15,057,770.83		3.164	2.949
04/23/19	04/30/19	3134GSQ99	AGCY STEP	FHLMC	3.000	01/30/24	04/30/19	15,000,000.00	100.000	15,000,000.00	112,500.00	15,112,500.00		3.424	
Total for: (	Calls							30,000,000.00		30,000,000.00	170,270.83	30,170,270.83		3.294	1.475
Maturities															
05/31/19	05/31/19	260237LJ9	MUNICIPAL	Town of Dover, NJ BANS	2.750	05/31/19		10,000,000.00	100.000	10,000,000.00	275,000.00	10,275,000.00		2.600	
06/04/19	06/04/19	443728EY2	MUNICIPAL	Hudson Cty, NJ Imprv Auth	3.250	06/04/19		6,442,000.00	100.000	6,442,000.00	208,783.43	6,650,783.43		2.600	
06/20/19	06/20/19	476576NP4	MUNICIPAL	Jersey City, NJ GO	2.875	06/20/19		6,825,000.00	100.000	6,825,000.00	0.00	6,825,000.00		2.600	
Total for: 1	Maturities							23,267,000.00		23,267,000.00	483,783.43	23,750,783.43		2.600	
Income Pay	yments														
04/01/19	04/01/19	9433343A8	MUNICIPAL	City of Wausau, WI Rev	3.000	04/01/22				0.00	54,000.00	54,000.00			
04/01/19	04/01/19	9433343M2	MUNICIPAL	City of Wausau, WI	3.450	04/01/23				0.00	89,812.13	89,812.13			
04/15/19	04/15/19	20772JKM3	MUNICIPAL	State of CT	1.896	10/15/19				0.00	8,058.00	8,058.00			
06/03/19	06/01/19	256309YF6	MUNICIPAL	Dodge City, KS	2.900	12/01/19				0.00	64,004.21	64,004.21			
06/03/19	06/01/19	749845UK7	MUNICIPAL	Racine Cty, WI	2.150	12/01/20				0.00	86,000.00	86,000.00			
06/20/19	06/20/19	476576NP4	MUNICIPAL	Jersey City, NJ GO	2.875	06/20/19				0.00	196,218.75	196,218.75			
Total for: 1	ncome Pay	menta								0.00	498,093.09	498,093.09			

# Changes in Book and Market Values

CUSIP	Security Type	Security Description	03/31/19 Book Value	Cost of Purchases	Maturities / Calle / Sales	Amortization / Accretion	Realized Gain/(Loss)	06/30/19 Book Value	03/31/19 Market Value	06/30/19 Market Value	Change in Mkt Value
Debt Service Fi	und										
BBT-PTHOU	BANK DEP	BB&T	14,714,946.78	442,479.19	(14,385,415.70)	0.00	0.00	772,010.27	14,714,946.78	772,010.27	(13,942,936.51)
CB-PORHOU	BANK DEP	Citibank	0.00	0.00	0.00	0.00	0.00	0.00	0.00	0.00	0.00
LOGIC	LGIP	LOGIC	34,344,636.90	487,529.89	0.00	0.00	0.00	34,832,166.79	34,344,636.90	34,832,166.79	487,529.89
Total for Debt	Service Fund		49,059,583.68	930,009.08	(14,385,415.70)	0.00	0.00	35,604,177.06	49,059,583.68	35,604,177.06	(13,455,406.62)
General Fund											
BBT-PTHOU	BANK DEP	BB&T	24,249,098.49	85,611,122.73	0.00	0.00	0.00	109,860,221.22	24,249,098.49	109,860,221.22	85,611,122.73
CB-PORHOU	BANK DEP	Citibank	0.00	0.00	0.00	0.00	0.00	0.00	0.00	0.00	0.00
JPM-PHA	BANK DEP	JPM Chase Bk	15,883.71	172,010.66	(173,090.55)	0.00	0.00	14,803.82	15,883.71	14,803.82	(1,079.89)
LOGIC	LGIP	LOGIC	22,869,175.37	145,072.48	0.00	0.00	0.00	23,014,247.85	22,869,175.37	23,014,247.85	145,072.48
TEXPRIME	LGIP	TexPool Prime	41,050,429.99	261,627.71	0.00	0.00	0.00	41,312,057.70	41,050,429.99	41,312,057.70	261,627.71
TXCLASS	LGIP	Texas CLASS	47,634,410.98	303,577.22	0.00	0.00	0.00	47,937,988.20	47,634,410.98	47,937,988.20	303,577.22
260237LJ9	MUNICIPAL	Town of Dover, NJ BANS 2.750 05/31/19	10,002,400.00	0.00	(10,000,000.00)	(2,400.00)	0.00	0.00	10,002,100.00	0.00	(10,002,100.00)
443728EY2	MUNICIPAL	Hudson Cty, NJ Imprv Auth 3.250 06/04/19	6,449,134.00	0.00	(6,442,000.00)	(7,134.00)	0.00	0.00	6,445,865.20	0.00	(6,445,865.20)
476576NP4	MUNICIPAL	Jersey City, NJ GO 2.875 06/20/19	6,829,013.85	0.00	(6,825,000.00)	(4,013.85)	0.00	0.00	6,827,934.75	0.00	(6,827,934.75)
341271AA2	MUNICIPAL	FL SBA Rev 2.163 07/01/19	10,017,437.90	0.00	0.00	(17,437.90)	0.00	10,000,000.00	9,989,400.00	10,000,000.00	10,600.00
978828QQ7	MUNICIPAL	Town of Woodkridge, CT 3.000 07/18/19	4,555,238.01	0.00	0.00	(4,413.50)	0.00	4,550,824.51	4,554,641.00	4,551,274.00	(3,367.00)
46640QUK5	CP - DISC	J.P.Morgan Sec 0.000 07/19/19	14,867,156.25	0.00	0.00	110,906.25	0.00	14,978,062.50	14,875,950.00	14,979,289.50	103,339.50
20772JL42	MUNICIPAL	State of CT 2.250 08/01/19	1,000,906.35	0.00	0.00	(679.76)	0.00	1,000,226.59	998,690.00	999,930.00	1,240.00
24917DAD5	MUNICIPAL	City & Cty of Denver, CO 1.825 08/01/19	4,439,368.33	0.00	0.00	7,973.77	0.00	4,447,342.10	4,437,985.00	4,448,709.50	10,724.50
655867RV3	MUNICIPAL	City of Norfolk, VA 2.444 08/01/19	1,579,602.25	0.00	0.00	298.30	0.00	1,579,900.55	1,578,767.60	1,580,063.20	1,295.60
05971SVP4	CP - DISC	Banco Santander SA/NY 0.000 08/23/19	14,817,000.00	0.00	0.00	115,645.80	0.00	14,932,645.80	14,830,500.00	14,944,326.00	113,826.00
476575P90	MUNICIPAL	Jersey City, NJ GO 5.196 09/01/19	1,010,467.42	0.00	0.00	(6,280.45)	0.00	1,004,186.97	1,009,500.00	1,004,240.00	(5,260.00)
05971SWD0	CP - DISC	Banco Santander SA/NY 0.000 09/13/19	14,792,374.95	0.00	0.00	114,508.35	0.00	14,906,883.30	14,807,400.00	14,923,321.50	115,921.50
46640QX48	CP - DISC	J.P.Morgan Sec 0.000 10/04/19	24,626,062.50	0.00	0.00	182,948.00	0.00	24,809,010.50	24,645,750.00	24,842,655.00	196,905.00
20772JKM3	MUNICIPAL	State of CT 1.896 10/15/19	846,773.94	0.00	0.00	1,495.02	0.00	848,268.96	846,617.00	849,243.50	2,626.50
07274MXU4	CP - DISC	Bayerische Landesbank 0.000 10/28/19	19,682,083.40	0.00	0.00	137,763.80	0.00	19,819,847.20	19,690,800.00	19,827,844.00	137,044.00
256309YF6	MUNICIPAL	Dodge City, KS 2.900 12/01/19	4,935,000.00	0.00	0.00	0.00	0.00	4,935,000.00	4,937,171.40	4,937,171.40	0.00
702725D74	MUNICIPAL	Passaic Cty, NJ 3.250 12/04/19	15,034,505.40	0.00	0.00	(12,712.50)	0.00	15,021,792.90	15,063,750.00	15,060,300.00	(3,450.00)
476576PL1	MUNICIPAL	Jersey City, NJ 3.000 12/06/19	10,009,891.80	0.00	0.00	(3,615.10)	0.00	10,006,276.70	10,029,500.00	10,032,300.00	2,800.00
083763SQ6	MUNICIPAL	Bergen Cty, NJ 3.250 12/12/19	1,673,966.82	0.00	0.00	(1,415.61)	0.00	1,672,551.21	1,675,728.10	1,676,062.10	334.00
06964DAB8	MUNICIPAL	Bartow Cty, GA Dev Auth 2.498 01/01/20	1,073,948.56	0.00	0.00	347.43	0.00	1,074,295.99	1,075,043.00	1,076,773.75	1,730.75
45528UGE5	MUNICIPAL	Indianapolis, IN LPIBB 1.957 01/15/20	3,078,854.38	0.00	0.00	5,074.28	0.00	3,083,928.66	3,081,815.30	3,091,471.70	9,656.40

# Changes in Book and Market Values (cont.)

06/30/19 ook Value		ealized n/(Loss)	-	Amortization / Accretion		Maturities / Calls / Sales	Cost of Purchases	03/31/19 Book Value	ption	Security Descript	Security Type	CUSIP
												General Fund
6,879.12	5,266,879	0.00	)	(25,358.32)		0.00	0.00	5,292,237.44	Auth, NJ 4.750 02/26/20	Atlantic Cty Imprv A	MUNICIPAL	048506DM8
0,770.21	750,770	0.00	)	(286.73)		0.00	0.00	751,056.94	GO 2.106 03/01/20	Oneida Cty, NY GO	MUNICIPAL	682455BB5
0,108.52	6,530,108	0.00	)	(11,003.53)		0.00	0.00	6,541,112.05	mprv Auth 3.500 03/06/20	Hudson Cty, NJ Im	MUNICIPAL	443728FF2
2,608.77	2,912,608	0.00	)	(3,134.98)		0.00	0.00	2,915,743.75	3, OK 3.250 07/01/20	Creek Cty ISD #33,	MUNICIPAL	225489FU2
9,202.84	6,029,202	0.00		7,003.42		0.00	0.00	6,022,199.42	0 08/01/20	State of CT 2.500	MUNICIPAL	20772JL59
9,968.56	7,989,968	0.00		1,736.48		0.00	0.00	7,988,232.08	2.150 12/01/20	Racine Cty, WI 2.1	MUNICIPAL	749845UK7
9,778.91	709,778	0.00		35.82		0.00	0.00	709,743.09	Dev Auth 2.829 01/01/21	Bartow Cty, GA De	MUNICIPAL	06964DAC6
0,250.54	800,250	0.00		694.31		0.00	0.00	799,556.23	in, CT 2.505 03/01/21	City of New Britain,	MUNICIPAL	5427137G0
9,818.08	14,989,818	0.00		14,474.03		0.00	0.00	14,975,344.05	38 07/01/21	FL SBA Rev 2.638	MUNICIPAL	341271AB0
6,458.22	1,676,458	0.00		427.07		0.00	0.00	1,676,031.15	ty, HI 2.780 07/01/21	Honolulu City & Cty	MUNICIPAL	438701M76
9,504.00	9,989,504	0.00		1,501.50		0.00	0.00	9,988,002.50	Fina Auth 3.150 07/15/21	NYC Transitional F	MUNICIPAL	54972HV82
8,446.92	988,446	0.00		1,313.84		0.00	0.00	987,133.08	ford ISD 2.434 08/15/21	Hurst-Euless-Bedfo	MUNICIPAL	447819DX8
1,864.81	15,111,864	0.00		18,098.01		0.00	0.00	15,093,766.80	0 01/15/22	State of CT 2.840	MUNICIPAL	20772KAD1
0.00	0	0.00		87,265.20		(15,000,000.00)	0.00	14,912,734.80	15/22	FFCB 2.950 02/15	AGCY CALL	3133EJPE3
3,644.22	3,623,644	0.00	)	(7,826.33)		0.00	0.00	3,631,470.55	WI Rev 3.000 04/01/22	City of Wausau, Wi	MUNICIPAL	433343A8
0,000.00	8,010,000	0.00		0.00		0.00	0.00	8,010,000.00	WI 3.450 04/01/23	City of Wausau, W	MUNICIPAL	433343M2
3,092.86	4,133,092	0.00		966.47		0.00	0.00	4,132,126.39	on, MN 3.000 08/01/23	City of Bloomington	MUNICIPAL	09478PAA6
3,458.01	14,273,458	0.00		18,587.12		0.00	0.00	14,254,870.89	Fina Auth 2.710 08/01/23	NYC Transitional F	MUNICIPAL	54971QWL3
0.00	0	0.00		0.00		(15,000,000.00)	0.00	15,000,000.00	1/30/24	FHLMC 3.000 01/	AGCY STEP	3134GSQ99
6,217.82	474,596,217	0.00		721,351.71		(53,440,090.55)	86,493,410.80	440,821,545.86			Fund	Total for Genera
										4	elopment Fund 74	Promotion & Dev
4,283.80	2,394,283	0.00		0.00		(1,005,913.57)	0.00	3,400,197.37		BB&T	BANK DEP	BBT-PTHOU
0.00	0	0.00		0.00		0.00	0.00	0.00		Citibank	BANK DEP	CB-PORHOU
4,283.80	2,394,283	0.00		0.00		(1,005,913.57)	0.00	3,400,197.37		nt Fund 74	on & Developme	Total for Promo
4,678.68	512,594,678	0.00		721,351.71		(68,831,419.82)	87,423,419.88	493,281,326.91		Ŷ	Houston Authorit	Total for Port of
0.00	2,394,283	0.00		0.00	1	0.00	0.00	0.00		BB&T Citikank nt Fund 74	BANK DEP BANK DEP on & Developmen	BBT-PTHOU CB-PORHOU Total for Promo

### Investment Income

### Quarter Ended June 30, 2019

CUSIP	Security Type	Security Description	Beg. Accrued	Interest Earned	Interest Rec'd / Sold / Matured	Interest Purchased	Ending Accrued	Disc Accr / Prem Amort	Net Income
Debt Service F	und								
BBT-PTHOU	BANK DEP	BB&T	0.00	2,013.72	2,013.72	0.00	0.00	0.00	2,013.72
LOGIC	LGIP	LOGIC	0.00	219,529.89	219,529.89	0.00	0.00	0.00	219,529.89
Total for Debt	Service Fund		0.00	221,543.61	221,543.61	0.00	0.00	0.00	221,543.61
General Fund									
BBT-PTHOU	BANK DEP	BB&T	0.00	360,200.96	360,200.96	0.00	0.00	0.00	360,200.96
LOGIC	LGIP	LOGIC	0.00	145,072.48	145,072.48	0.00	0.00	0.00	145,072.48
TEXPRIME	LGIP	TexPool Prime	0.00	261,627.71	261,627.71	0.00	0.00	0.00	261,627.71
TXCLASS	LGIP	Texas CLASS	0.00	303,577.22	303,577.22	0.00	0.00	0.00	303,577.22
260237LJ9	MUNICIPAL	Town of Dover, NJ BANS 2.750 05/31/19	229,930.56	45,069.44	275,000.00	0.00	0.00	(2,400.00)	42,669.44
443728EY2	MUNICIPAL	Hudson Cty, NJ Imprv Auth 3.250 06/04/19	172,144.56	36,638.87	208,783.43	0.00	0.00	(7,134.00)	29,504.87
476576NP4	MUNICIPAL	Jersey City, NJ GO 2.875 06/20/19	153,159.64	43,059.11	196,218.75	0.00	0.00	(4,013.85)	39,045.26
341271AA2	MUNICIPAL	FL SBA Rev 2.163 07/01/19	54,075.00	54,075.00	0.00	0.00	108,150.00	(17,437.90)	36,637.10
978828QQ7	MUNICIPAL	Town of Woodbridge, CT 3.000 07/18/19	95,550.00	34,125.00	0.00	0.00	129,675.00	(4,413.50)	29,711.50
46640QUK5	CP - DISC	J.P.Morgan Sec 0.000 07/19/19	0.00	0.00	0.00	0.00	0.00	110,906.25	110,906.25
20772JL42	MUNICIPAL	State of CT 2.250 08/01/19	3,750.00	5,625.00	0.00	0.00	9,375.00	(679.76)	4,945.24
24917DAD5	MUNICIPAL	City & Cty of Denver, CO 1.825 08/01/19	13,535.42	20,303.12	0.00	0.00	33,838.54	7,973.77	28,276.89
655867RV3	MUNICIPAL	City of Norfolk, VA 2.444 08/01/19	6,435.87	9,653.80	0.00	0.00	16,089.67	298.30	9,952.10
05971SVP4	CP - DISC	Banco Santander SA/NY 0.000 08/23/19	0.00	0.00	0.00	0.00	0.00	115,645.80	115,645.80
476575P90	MUNICIPAL	Jersey City, NJ GO 5.196 09/01/19	4,330.00	12,990.00	0.00	0.00	17,320.00	(6,280.45)	6,709.55
05971SWD0	CP - DISC	Banco Santander SA/NY 0.000 09/13/19	0.00	0.00	0.00	0.00	0.00	114,508.35	114,508.35
46640QX48	CP - DISC	J.P.Morgan Sec 0.000 10/04/19	0.00	0.00	0.00	0.00	0.00	182,948.00	182,948.00
20772JKM3	MUNICIPAL	State of CT 1.896 10/15/19	7,431.27	4,029.00	8,058.00	0.00	3,402.27	1,495.02	5,524.02
07274MXU4	CP - DISC	Bayerische Landesbank 0.000 10/28/19	0.00	0.00	0.00	0.00	0.00	137,763.80	137,763.80
256309YF6	MUNICIPAL	Dodge City, KS 2.900 12/01/19	40,151.71	35,778.75	64,004.21	0.00	11,926.25	0.00	35,778.75
702725D74	MUNICIPAL	Passaic Cty, NJ 3.250 12/04/19	157,083.33	121,875.00	0.00	0.00	278,958.33	(12,712.50)	109,162.50
476576PL1	MUNICIPAL	Jersey City, NJ 3.000 12/06/19	95,833.33	75,000.00	0.00	0.00	170,833.33	(3,615.10)	71,384.90
083763SQ6	MUNICIPAL	Bergen Cty, NJ 3.250 12/12/19	16,433.26	13,568.75	0.00	0.00	30,002.01	(1,415.61)	12,153.14
06964DAB8	MUNICIPAL	Bartow Cty, GA Dev Auth 2.498 01/01/20	6,713.38	6,713.37	0.00	0.00	13,426.75	347.43	7,060.80
45528UGE5	MUNICIPAL	Indianapolis, IN LPIBB 1.957 01/15/20	12,786.82	15,142.29	0.00	0.00	27,929.11	5,074.28	20,216.57
048506DM8	MUNICIPAL	Atlantic Cty Imprv Auth, NJ 4.750 02/26/20	24,013.89	61,750.00	0.00	0.00	85,763.89	(25,358.32)	36,391.68
682455BB5	MUNICIPAL	Oneida Cty, NY GO 2.106 03/01/20	1,316.25	3,948.75	0.00	0.00	5,265.00	(286.73)	3,662.02
443728FF2	MUNICIPAL	Hudson Cty, NJ Imprv Auth 3.500 03/06/20	15,166.67	56,875.00	0.00	0.00	72,041.67	(11,003.53)	45,871.47

# Investment Income (cont.)

### Quarter Ended June 30, 2019

CUSIP	Security Type	Security Description	Beg. Accrued	Interest Earned	Interest Rec'd / Sold / Matured	Interest Purchased	Ending Accrued	Disc Accr / Prem Amort	Net Income
General Fund									
225489FU2	MUNICIPAL	Creek Cty ISD #33, OK 3.250 07/01/20	70,687.50	23,562.50	0.00	0.00	94,250.00	(3,134.98)	20,427.52
20772JL59	MUNICIPAL	State of CT 2.500 08/01/20	25,250.00	37,875.00	0.00	0.00	63,125.00	7,003.42	44,878.42
749845UK7	MUNICIPAL	Racine Cty, WI 2.150 12/01/20	57,333.33	43,000.00	86,000.00	0.00	14,333.33	1,736.48	44,736.48
06964DAC6	MUNICIPAL	Bartow Cty, GA Dev Auth 2.829 01/01/21	5,021.48	5,021.47	0.00	0.00	10,042.95	35.82	5,057.29
6427137G0	MUNICIPAL	City of New Britain, CT 2.505 03/01/21	1,680.44	5,041.31	0.00	0.00	6,721.75	694.31	5,735.62
341271AB0	MUNICIPAL	FL SBA Rev 2.638 07/01/21	99,650.47	99,650.43	0.00	0.00	199,300.90	14,474.03	114,124.46
438701M76	MUNICIPAL	Honolulu City & Cty, HI 2.780 07/01/21	11,676.00	11,676.00	0.00	0.00	23,352.00	427.07	12,103.07
64972HV82	MUNICIPAL	NYC Transitional Fina Auth 3.150 07/15/21	136,500.00	78,750.00	0.00	0.00	215,250.00	1,501.50	80,251.50
447819DX8	MUNICIPAL	Hurst-Euless-Bedford ISD 2.434 08/15/21	3,110.11	6,085.00	0.00	0.00	9,195.11	1,313.84	7,398.84
20772KAD1	MUNICIPAL	State of CT 2.840 01/15/22	91,762.01	108,665.50	0.00	0.00	200,427.51	18,098.01	126,763.51
3133EJPE3	AGCY CALL	FFCB 2.950 02/15/22	56,541.67	1,229.16	57,770.83	0.00	0.00	87,265.20	88,494.36
9433343A8	MUNICIPAL	City of Wausau, WI Rev 3.000 04/01/22	54,000.00	27,000.00	54,000.00	0.00	27,000.00	(7,826.33)	19,173.67
9433343M2	MUNICIPAL	City of Wausau, WI 3.450 04/01/23	89,812.13	69,086.25	89,812.13	0.00	69,086.25	0.00	69,086.25
09478PAA6	MUNICIPAL	City of Bloomington, MN 3.000 08/01/23	20,750.00	31,125.00	0.00	0.00	51,875.00	966.47	32,091.47
64971QWL3	MUNICIPAL	NYC Transitional Fina Auth 2.710 08/01/23	65,943.33	98,915.00	0.00	0.00	164,858.33	18,587.12	117,502.12
3134GSQ99	AGCY STEP	FHLMC 3.000 01/30/24	76,250.00	36,250.00	112,500.00	0.00	0.00	0.00	36,250.00
Total for Gene	aral Fund		1,975,809.43	2,409,631.24	2,222,625.72	0.00	2,162,814.95	721,351.71	3,130,982.95
Promotion & D	Development Fund 74	4							
BBT-PTHOU	BANK DEP	BB&T	0.00	13,856.03	13,856.03	0.00	0.00	0.00	13,856.03
Total for Prom	notion & Developmer	nt Fund 74	0.00	13,856.03	13,856.03	0.00	0.00	0.00	13,856.03
Total for Port	of Houston Authority	<u>y</u>	1,975,809.43	2,645,030.88	2,458,025.36	0.00	2,162,814.95	721,351.71	3,366,382.59

# Compliance

#### **Requirement**

#### 4.6 Maturity

- Weighted average maturity excluding construction, debt service and bond reserve funds < = 2 years</li>
- Bond reserve funds < = maturity date of the bonds
- Operating funds < = 5 years,</li>
   Debt service funds < = 1 year, and</li>
   Construction funds < = 5 years</li>

#### 4.7 Diversification

- Avoid undue concentration of assets by staggering maturities
- Select maturities to provide stability of income and reasonable liquidity

#### Actual Performance

#### 4.6 Maturity

- Compliant (weighted average days to call of 85 days, and weighted average final maturity of 199 days)
- Compliant (no investments in bond reserve funds currently)
- Compliant (operating and construction funds mature in less than 5 years; debt service funds invested in overnight bank deposits and investment pools)

#### 4.7 Diversification

- Compliant (maturities through 8/2023, with some call dates through 4/2021)
- Compliant (\$260 million in overnight bank deposits and investment pools, and \$90 million in CP maturing within 270 days)

# Compliance (cont.)

#### **Requirement**

#### 4.7 Diversification Limitations

- No more than 40% of the portfolio (excluding major capex, debt service, bond reserve and capitalized interest) invested beyond 24 months
- Average maturity of portfolio shall not exceed two years
- Maximum 25% of portfolio invested in time deposits of a single issuer
- Maximum 20% of portfolio invested in a single municipal or Commercial Paper issuer
- Maximum 30% of portfolio invested in a single Federal agency issuer

### **Actual Performance**

#### 4.7 Diversification Limitations

- Compliant (15% of the portfolio is invested beyond 24 months)
- Compliant (weighted average final maturity of 199 days, or 85 days to the call/put dates)
- Compliant (there are no investments in time deposits or CD's presently)
- Compliant (highest concentration for any single CP issuer is currently 8% of the portfolio)
- Compliant (there are no investments in agency paper presently)

# Glossary

- Funds
- Terms
- Investment Types

#### **Glossary - Funds**

Bond Reserve Fund	A restricted fund where monies are set aside to meet covenants under revenue bond indentures, and the total amount is typically equivalent to the one year average of principal and interest due on all outstanding revenue bonds.
Construction Fund	A restricted fund where proceeds of bond issuances are designated for construction projects, and which may be invested in longer-dated maturities structured to meet the timing of the construction projects.
Debt Service Fund	Also referred to as an Interest and Redemption ("I&R") Fund, as monies in this fund are used solely to cover principal and interest payments due on our outstanding General Obligations ad valorem tax bonds. Monies are received from the Harris County Tax Assessor- Collector representing ad valorem taxes levied and collected annually from Harris County taxpayers, net of collection fees.
General Fund	An unrestricted fund.
General Obligations Fund	Another term for a Construction Fund which is funded from proceeds of General Obligations bond issuances.
<b>Operating Fund</b>	A highly liquid General Fund used to meet current spending needs.
P & D Fund #74	The Promotion and Development Fund was created by action of the Port Commission in accordance with Section 60.201 of the Texas Water Code, and is maintained pursuant to Section 5007.219 of the Texas Special District Local Laws Code. A navigation district may set aside up to 5% of gross income from operations to pay expenses connected with (1) any activity or matter incidental to the advertising, development, or promotion of the district or its ports, waterways, harbors or terminals; (2) furthering the general welfare of the district and its facilities; and/or (3) the betterment of the district's relations with steamship and rail lines, shippers, governmental officials, or others interested in ports, waterways, harbors or terminals. The P&D Fund has been audited by the State Auditor's Office in the past and found to be in compliance with the statutes. On an ongoing basis, Port Houston's Internal Audit department monitors the P&D Fund for compliance with statutory and internal policy requirements.

#### **Glossary - Terms**

Basis Points	One basis point is equal to 0.01% per annum. One hundred basis points is the equivalent of 1.00% per annum.
Book Value	The cost basis of an investment, plus or minus any discount or premium paid.
Bullet Maturity	An investment with no (further) calls or put options prior to the final maturity date.
Call or Call Option	An instrument which may be "called" (i.e., redeemed) at the option of the issuer.
Coupon Rate	The interest rate specified in the debt instrument.
Discount	The difference between the par value of an investment and the price at which it is issued, when issued at a price below par.
Effective Maturity	The date used in place of the final stated maturity date of a security issued with call, put or prepayment features. Effective maturity takes into consideration the effect of such optional call, put or prepayment dates relative to the prevailing interest rate environment. For example, during periods of declining interest rates, bonds with call features tend to have shorter lifespans as the issuers have opportunity to refinance those bonds at lower rates.
Effective Rate	Another term for Yield.
Face Value	Another term for Par Value.
In the Money	For a callable security, when the market price is greater than the call price, it is referred to as "in the money", indicating that the holder of the security should be able to sell the security at a premium (i.e., profit) as it is worth more than comparable securities or investments available at that time.
Market Price or Market Value	The price a willing buyer is willing to pay for an instrument.
Muni or Municipal	A debt security (bond or note) issued by a State, local government, political subdivision or municipality.
Par Value	The face amount or principal amount of an investment which the borrower agrees to repay at maturity and the amount on which interest payments are based. Par is often shown as a price of 100.00.

Premium	The difference between the par value of an investment and the price at which it is issued, when issued at a price above par.
Put or Put Option	An instrument which may be "put" back to the issuer (i.e., redeemed) at the option of the holder.
Stated Rate	Another term for Coupon Rate.
Step Up or Step Note	Investments which offer one or more increases in the Coupon Rate if the instruments are not called by specific date(s).
Swap Transaction	Exchanging one security or investment for another. This may include selling a security and purchasing another security that may have similar or different features (e.g., principal amount, call features, final maturity date, etc.).
Yield, YTW, YTM	The true interest rate (i.e., total interest received divided by the cost of the investment) on an annualized basis, often expressed as "Yield to Worst (call/put date)" and "Yield to Maturity".

<b>Glossary – Investment Types</b>		
Abbey Nat'l N America	CP notes issued by Abbey National North America LLC, a Delaware limited liability company, guaranteed by parent company Santander UK plc	
AGCY	Federal agency paper (may be callable, have bullet maturity and/or offer "step up" in interest rate)	
AGCY CALL	Federal agency paper, callable at the agency's option	
BANK DEP	Bank deposit (generally collateralized or insured by FDIC)	
BANSDA	CP notes issued by the New York Branch of Banco Santander, S.A., one of the largest global financial institutions, based in Spain	
Bayerische Landesbank	CP notes issued by the New York Branch of Bayerische Landesbank, the eighth largest financial institution in Germany	
BB&T	Branch Banking and Trust Company	
BNP Paribas	CP notes issued by BNP Paribas Finance Inc., a Delaware corporation, guaranteed by parent, BNP Paribas, a large global bank	
СМО	Collateralized Mortgage Obligations	
СР	Commercial Paper	
<b>CP-DISC or DCP</b>	Commercial Paper purchased at a discount	
CRAGRICNA or Credit Agricole	CP notes issued by Credit Agricole North America, Inc., a Delaware corporation, guaranteed by Credit Agricole Corporate and Investment Bank, a multinational French banking institution	
Deutsche Bk or DBKFIN	CP notes issued by Deutsche Bank Financial LLC, a Delaware limited liability company, guaranteed by Deutsche Bank AG New York Branch	
FAMC or Farmer Mac	Federal Agriculture Mortgage Corporation	
FDIC	Federal Deposit Insurance Corporation	
FFCB	Federal Farm Credit Bureau	
FHLB	Federal Home Loan Bank	
FHLMC or Freddie Mac	Federal Home Loan Mortgage Corporation	
FNMA or Fannie Mae	Federal National Mortgage Association	
FSN	FHLMC Step Note	

GMAC	General Motors Acceptance Corp.
GO or GOB	General Obligation Bond
ING Funding LLC	CP notes issued by ING (U.S.) Funding LLC, a Delaware limited liability company, guaranteed by ING Bank N.V., one of the world's largest financial institutions
JPM Chase Bk	JPMorgan Chase Bank
Landesbank Baden-Wurtt	CP notes issued by the New York branch of Landesbank Baden- Wuerttenberg, one the 10 largest German banks
LGIP	Local government investment pool
LOGIC	A local government investment pool
Malayan Banking BHD	CP issued by Malayan Banking Berhad, New York Branch, which are guaranteed by a letter of credit from Wells Fargo Bank, N.A.
MM or MMF	Money Market Fund
MUFG Bank Ltd. NY	CP Notes issued by MUFG Bank, Ltd, New York Branch (formerly The Bank of Tokyo-Mitsubishi UFJ, Ltd.)
Muni or Municipal	Notes, bonds and other debt obligations issued by municipalities, state and local governments
Natixis Finance	CP notes issued by Natixis U.S. Finance Company, LLC, a Delaware limited liability company, guaranteed by Natixis, a French banking institution
Rev	Revenue bonds
SLMA or Sallie Mae	Student Loan Marketing Association
Societe Generale	CP notes issued by Societe Generale North America, Inc., a Delaware limited liability company, guaranteed by Societe Generale, a multinational French banking institution, also known as "Soc Gen"
Texas CLASS	A local government investment pool
TexPool Prime	A local government investment pool
TexSTAR	A local government investment pool
USTB	U.S. Treasury Bill
USTN	U.S. Treasury Note