

Port of Houston Authority Restated Retirement Plan

August 1, 2014 Actuarial Valuation

Prepared by:

Milliman, Inc.

Jake Pringle

EA, MAAA

Bryan Wilson

EA, MAAA

500 Dallas Street, Suite 2550 Houston, TX 77002

Tel +1 713 658 8451 Fax +1 713 658 9656 milliman.com

Issued November 10, 2014

August 1, 2014 Actuarial Valuation of the Port of Houston Authority Restated Retirement Plan

As requested, we have performed an actuarial valuation of the Plan as of August 1, 2014, for the Plan Year ending July 31, 2015. Our findings are set forth in this actuary's report.

Limited Distribution

Milliman's work is prepared solely for the internal business use of the Port of Houston Authority. To the extent that Milliman's work is not subject to disclosure under applicable public records laws, Milliman's work may not be provided to third parties without Milliman's prior written consent. Milliman does not intend to benefit or create a legal duty to any third party recipient of its work product. Milliman's consent to release its work product to any third party may be conditioned on the third party signing a Release, subject to the following exception(s):

- (a) The Plan Sponsor may provide a copy of Milliman's work, in its entirety, to the Plan's professional service advisors who are subject to a duty of confidentiality and who agree to not use Milliman's work for any purpose other than to benefit the Plan.
- (b) The System may provide a copy of Milliman's work, in its entirety, to other governmental entities, as required by law.

No third party recipient of Milliman's work product should rely upon Milliman's work product. Such recipients should engage qualified professionals for advice appropriate to their own specific needs.

Reliance

In preparing this report, we relied, without audit, on information (some oral and some in writing) supplied by the Port of Houston Authority of Harris County, Texas. This information includes, but is not limited to, plan documents and provisions, employee data, and financial information. We found this information to be reasonably consistent and comparable with information used for other purposes. The valuation results depend on the integrity of this information. If any of this information is inaccurate or incomplete our results may be different and our calculations may need to be revised.

All costs, liabilities, rates of interest, and other factors for the Plan have been determined on the basis of actuarial assumptions and methods which are individually reasonable (taking into account the experience of the Plan and reasonable expectations); and which, in combination, offer our best estimate of anticipated experience affecting the Plan.

Limited Use

Actuarial computations presented in this report are for purposes of determining the recommended funding amounts for the Plan. Actuarial computations presented in this report are for purposes of satisfying the funding policy. The calculations in the enclosed report have been made on a basis consistent with our understanding of the System's funding requirements and goals. The calculations in this report have been made on a basis consistent with our understanding of the Plan's funding goals. Determinations for purposes other than meeting these requirements may be significantly different from the results contained in this report. Accordingly, additional determinations may be needed for other purposes.

Future actuarial measurements may differ significantly from the current measurements presented in this report due to such factors as the following: plan experience differing from that anticipated by the economic or

demographic assumptions; changes in economic or demographic assumptions; increases or decreases expected as part of the natural operation of the methodology used for these measurements (such as the end of an amortization period or additional cost or contribution requirements based on the plan's funded status); and changes in plan provisions or applicable law. Due to the limited scope of our assignment, we did not perform an analysis of the potential range of future measurements.

Certification

The consultants who worked on this assignment are pension actuaries. Milliman's advice is not intended to be a substitute for qualified legal or accounting counsel.

On the basis of the foregoing, we hereby certify that, to the best of our knowledge and belief, this report is complete and accurate and has been prepared in accordance with generally recognized and accepted actuarial principles and practices. We are members of the American Academy of Actuaries and meet the Qualification Standards to render the actuarial opinion contained herein.

Respectfully submitted,

Milliman, Inc.

Jake Pringle E.A., M.A.A.A.

Enrollment Number 14-07457

Issued November 10, 2014

Bryan Wilson

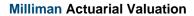
E.A., M.A.A.A.

Enrollment Number 14-06279

Supe Wilson

Table of Contents

Executive Summary	ES-1
Exhibits	
Summary of Active Participants by Age and Service	1
Inactive Participants	2
Summary of Plan Assets	3
Summary of Income and Disbursements	4
Estimated Investment Return on Market Value of Assets	5
Historical Rate of Return	6
Employer Contributions for Prior Plan Year	7
Credit Balance / (Funding Deficiency) in Funding Standard Account for Prior Plan Year	8
Actuarial Balance Sheet	9
Actuarial (Gain) / Loss for Prior Plan Year	10
Full Funding Limitation	11
Charges and Credits for Funding Standard Account	12
Charges and Credits for Maximum Deductible Contribution	13
Current Annual Cost and Minimum Required Contribution	14
Maximum Deductible Contribution	15
Present Value of Accumulated Plan Benefits	16
Change in Present Value of Accumulated Plan Benefits	17
Appendices	
A - Summary of Actuarial Assumptions and Methods	A-1
B - Summary of Principal Plan Provisions	B-1
C – General Rules	
D – Description of the Maximum Deductible Contribution Limit	D-1
E – Glossary	E-1
F – Funding Policy GASB 25/27 Documentation	F-1



Executive Summary

A. Purpose of this Report

The annual actuarial valuations of the Plan are intended to accomplish several purposes including:

- In general, the determination of current levels of employer contributions which, considering prior funding, will accumulate monies sufficient to meet benefit payments when due under the terms of the Plan.
- More specifically, the determination of the minimum suggested contribution for the current Plan Year.
- Preparation of information pertaining to the operation of the Plan which is required either for inclusion in financial statements.
- Review of plan experience for the year ended on the day before the valuation date to ascertain
 whether the assumptions and methods employed for valuation purposes are reflective of actual
 events and remain appropriate for prospective application.
- Assessment of the relative funded position of the Plan, i.e., through a comparison of plan assets and projected plan liabilities.

B. Overview of the Report

Our objective in preparing this report is to disclose our findings in a full, clear and meaningful form. To this end we have divided the report into three major sections, a Report Summary, Exhibits, and Appendices.

The Report Summary presents the contribution alternatives, summarizes the valuation results, and discusses the current status of the Plan in light of past experience and future expectations.

The Exhibits provide detailed numerical information concerning the valuation results and the data upon which the results are based.

The Appendices provide a description of the actuarial cost method, summarize actuarial assumptions and valuation procedures, and detail the principal provisions of the Plan upon which the valuation is based. This section also includes other relevant information of a general nature.

.

Summary of Results

	August 1, 2013	August 1, 2014
articipant Data		
Number of Participants		
Active participants	494	437
Terminated vested participants	196	223
Retired participants	377	389
Disabled participants	8	8
Beneficiaries	<u>104</u>	<u>102</u>
Total Participants	1,179	1,159
Total annual compensation	\$33,689,999	\$31,376,937
Average annual compensation	68,198	71,801
ssets		
Market Value	\$151,454,771	\$164,816,227
Investment yield in prior year	16.8%	10.3%
Book Value	131,192,210	143,861,904
Actuarial Value	151,454,771	164,816,227
Investment yield in prior year	15.9%	9.7%
Actuarial Present Values		
Present Value of Benefits	\$183,697,513	\$184,483,233
Actuarial Value of Assets	151,454,771	164,816,227
Unfunded Present Value of Benefits	32,242,742	19,667,006
Actuarial Accrued Liability	154,450,530	157,813,860
Actuarial Value of Assets	151,454,771	164,816,227
Unfunded Actuarial Accrued Liability	2,995,759	(7,002,367)
Current Liability	135,438,692	138,743,894
Actuarial Value of Assets	151,454,771	164,816,227
Unfunded Current Liability	(16,016,079)	(26,072,333)
Investment yield in prior year	15.9%	9.7%
Recommended Contribution		
Funding Policy Contribution	\$5,278,440	\$4,093,996

August 1, 2014 Actuarial Valuation

Port of Houston Authority Restated Retirement Plan

Summary of Results

	August 1, 2013	August 1, 2014
Costs and Contributions		
Normal Cost	\$4,175,775	\$3,936,015
% of total annual compensation	12.4%	12.5%
Current Annual Cost	6,139,073	3,547,545
% of total annual compensation	18.2%	11.3%
Minimum Required Contribution	44,624	0
% of total annual compensation	0.1%	0.0%
Maximum Deductible Contribution (MDC)	57,342,693	47,941,302
% of total annual compensation	170.2%	152.8%
Full Funding Limitation (for MDC)	7,673,541	0
% of total annual compensation	22.8%	0.0%
Funded Status of Accumulated Benefits		
FASB ASC Topic 960 basis		
Present Value of Accumulated Benefits	\$134,736,236	\$138,126,746
Funded Ratio (Market Value basis)	112.4%	119.3%
Actuarial Equivalence basis		
Present Value of Accumulated Benefits	148,109,526	152,963,904
Funded Ratio (Market Value basis)	102.3%	107.8%



Exhibit 1
Summary of Active Participants by Age and Service

Number of Participants by Age and Service Groups

	Years of Credited Service										
Age	<1	1-4	5-9	10-14	15-19	20-24	25-29	30-34	35-39	40&Up	Total
0-24	-	-	-	-	-	-	-	-	-	=	-
25-29	-	6	6	-	-	-	-	-	-	-	12
30-34	-	17	20	3	-	-	=	-	-	=	40
35-39	-	16	15	9	4	1	=	-	-	=	45
40-44	-	13	33	10	10	6	-	-	-	-	72
45-49	-	11	23	5	13	16	2	-	-	-	70
50-54	-	11	15	10	12	11	4	6	1	=	70
55-59	-	10	14	10	16	8	3	5	5	-	71
60-64	-	5	21	10	4	5	1	-	2	-	48
65-69	-	-	2	3	1	1	-	-	-	-	7
70&Up	-	-	1	1	-	-	-	-	-	-	2
Total	-	89	150	61	60	48	10	11	8	-	437

Average Compensation by Age and Service Groups

	Years of Credited Service										
Age	<1	1-4	5-9	10-14	15-19	20-24	25-29	30-34	35-39	40&Up	Average
0-24	-	-	-	-	-	-	-	-	-	-	-
25-29	-	60,727	60,502	-	-	-	-	-	-	-	60,614
30-34	-	72,445	60,095	59,195	-	-	-	-	-	-	65,276
35-39	-	57,847	58,190	61,395	49,506	61,935	-	=	-	-	58,020
40-44	-	60,963	66,659	60,482	70,429	63,323	-	-	-	-	65,018
45-49	-	86,523	69,931	66,954	70,676	64,815	59,821	=	-	-	71,006
50-54	-	100,269	65,812	77,369	72,864	78,776	125,050	94,120	54,118	-	81,768
55-59	-	85,049	79,179	76,815	62,876	63,941	55,989	72,320	64,691	-	71,799
60-64	-	86,151	83,623	79,955	62,859	58,733	53,045	-	65,031	-	77,387
65-69	-	-	58,920	84,920	63,128	59,800	-	-	-	-	70,790
70&Up	-	-	113,855	42,648	-	-	-	=	-	-	78,252
Average	-	74,719	68,863	70,632	66,934	66,884	84,085	84,211	63,454	-	70,456

Inactive Participants

Participants with Deferred Benefits

Age	Number of Participants	Monthly Benefit
< 30	1	\$282
30 - 34	12	4,976
35 - 39	13	5,726
40 - 44	29	19,136
45 - 49	21	24,051
50 - 54	32	32,300
55 - 59	49	42,643
60 - 64	64	58,180
65 & Up	<u>2</u>	<u>1,435</u>
Total	223	\$188,729

Participants in Pay Status

Age	Number of Participants	Monthly Benefit
< 55	3	\$2,837
55 - 59	34	78,903
60 - 64	60	135,426
65 - 69	118	212,762
70 - 74	123	178,834
75 - 79	72	85,368
80 - 84	35	37,326
85 - 89	33	42,468
90 & Up	<u>21</u>	<u>18,177</u>
Total	499	\$792,101

Summary of Plan Assets

The summary of plan assets on a Market Value basis as of July 31, 2014 is shown below.

1. Assets

a.	Interest bearing cash	\$6,678,171
b.	U.S. Government securities	19,145,423
c.	Corporate debt - other	38,294,014
d.	Corporate stocks - common	92,527,423
e.	Other general investments	<u>8,261,373</u>
f.	Total	164,906,404

2. Liabilities

a.	Other liabilities	<u>90,177</u>
b.	Total	90,177

3. Total

[(1f) - (2b)] \$164,816,227

Summary of Income and Disbursements

The change in the Market Value of Assets from July 31, 2013 to July 31, 2014 is shown below.

1.	Market Value of Assets as of July 31, 2013	\$151,454,771
2.	Income	
	 a. Employer contributions for plan year b. Net gain (loss) on sale of assets c. Unrealized appreciation (depreciation) d. Other income e. Total 	8,281,695 12,176,742 (278,295) 3,607,945 23,788,087
3.	Disbursements a. Benefit payments to participants b. Investment management fees c. Other expenses d. Total	9,508,900 98,310 <u>819,421</u> 10,426,631
4.	Net increase / (decrease) [(2e) - (3d)]	13,361,456
5.	Market Value of Assets as of July 31, 2014 [(1) + (4)]	\$164,816,227

Estimated Investment Return on Market Value of Assets

The estimated investment return on the Market Value of Assets for the plan year ending July 31, 2014, assuming all cash flows of contributions, benefit payments, and administrative expenses are paid at mid-year, is determined below.

1.	Market Value of Assets as of July 31, 2013	\$151,454,771
2.	Market Value of Assets as of July 31, 2014	164,816,227
3.	Net non-investment cash flows for plan year ending July 31, 2014	(1,325,515)
4.	Investment income for plan year ending July 31, 2014 [(2) - (1) - (3)]	\$14,686,971
5.	Estimated investment return on Market Value of Assets $[\{2 \times (4)\} \div \{(1) + (2) - (4)\}]$	9.74%

Historical Rates of Return

The dollar-weighted rate of return reflects the actual performance of the fund including the effect of the actual timing of receipts and disbursements. The elements entering into the determination of the rate of return are beginning market value, contributions to the trust and benefit payments, investment expenses paid from the trust, and ending market value. The net dollar-weighted rate of return based on the above elements for the Plan Year ending July 31, 2014 was 9.74%:

Plan Year	Total Investment	Average	
Ending	Gain/(Loss)	Invested Fund	Yield
07/31/1996	\$3,991,173	\$54,926,789	7.27%
07/31/1997	\$8,961,037	\$58,548,587	15.31%
07/31/1998	\$6,056,207	\$66,046,547	9.17%
07/31/1999	\$4,033,354	\$68,764,433	5.87%
07/31/2000	\$3,077,226	\$68,882,625	4.47%
07/31/2001	-\$2,875,314	\$68,661,797	-4.19%
07/31/2002	-\$3,571,980	\$63,547,846	-5.62%
07/31/2003	\$5,272,970	\$59,849,225	8.81%
07/31/2004	\$5,738,703	\$67,448,868	8.51%
07/31/2005	\$8,002,232	\$75,807,855	10.56%
07/31/2006	\$4,922,109	\$84,805,462	5.80%
07/31/2007	\$11,080,734	\$89,902,372	12.33%
07/31/2008	-\$1,973,771	\$99,911,288	-1.98%
07/31/2009	-\$4,536,184	\$97,220,025	-4.67%
07/31/2010	\$9,811,218	\$94,619,559	10.37%
07/31/2011	\$14,673,091	\$107,480,533	13.65%
07/31/2012	\$5,006,642	\$124,139,679	4.03%
07/31/2013	\$20,745,073	\$130,116,121	15.94%
07/31/2014	\$14,686,971	\$150,792,014	9.74%
1996-2014	\$113,101,491	\$1,631,471,624	6.93%

Employer Contributions for Prior Plan Year

The employer contributions for the plan year ending July 31, 2014 were paid or are payable on the dates and in the amounts shown below.

Date of Contribution	Amount
November 20, 2013	\$1,197,222
January 15, 2014	1,361,491
January 30, 2014	3,000,000
April 14, 2014	1,361,491
June 18, 2014	1,361,491
Total	\$8,281,695

Credit Balance / (Funding Deficiency) in Funding Standard Account for Prior Plan Year

The Credit Balance / (Funding Deficiency) in the Funding Standard Account as of July 31, 2014 is determined below.

1.	Credit Balance / (Funding Deficiency) as of August 1, 2013	\$5,695,747	
2.	Charges for plan year		
	a. Current Annual Cost	6,139,073	
	b. Interest on late quarterly contributions	<u>0</u>	
	c. Total	6,139,073	
3.	redits for plan year		
	a. Interest on beginning Credit Balance	398,702	
	b. Employer contributions	8,281,695	
	c. Interest on employer contributions	251,066	
	d. Full Funding Credit	<u>0</u>	
	e. Total	8,931,463	
4.	Credit Balance / (Funding Deficiency) as of July 31, 2014		
	[(1) - (2c) + (3e)]	\$8,488,137	

Actuarial Balance Sheet

The total plan requirements compared to the total value of plan resources as of August 1, 2014 is shown below.

Plan Requirements

1.	. Present value of active participant benefits			
	a. Withdrawal	\$6,255,588		
	b. Early Retirement	9,595,438		
	c. Unreduced Retirement	59,060,490		
	d. Death	1,268,382		
	e. Disability	<u>5,801,881</u>		
	f. Total	81,981,779		
2.	Present value of inactive participant benefits			
	a. Terminated vested participants	10,746,396		
	b. Deferred disabled participants	1,544,135		
	c. Deferred beneficiaries	446,320		
	d. Retired participants	80,978,482		
	e. Disabled participants	1,084,839		
	f. Beneficiaries	<u>7,701,282</u>		
	g. Total	102,501,454		
3.	Total plan requirements			
	[(1f) + (2g)]	184,483,233		
Pla	an Resources			
4.	Actuarial Value of Assets	164,816,227		
5.	Unfunded Actuarial Accrued Liability	(7,002,367)		
6.	Present Value of Future Normal Costs	26,669,373		
7.	Total plan resources [(4) + (5) + (6)]	\$184,483,233		

Actuarial (Gain) / Loss for Prior Plan Year

The Actuarial (Gain) / Loss for the prior plan year is the difference between the expected and actual Unfunded Actuarial Accrued Liability as of the beginning of the current plan year. The Actuarial (Gain) / Loss for the plan year ending July 31, 2014 is determined below.

1.	1. Unfunded Actuarial Accrued Liability as of August 1, 2013				
2.	Normal Cost as of August 1, 2013	4,175,775			
3.	Interest on (1) and (2) to end of plan year	502,007			
4.	Subtotal $[(1) + (2) + (3)]$	7,673,541			
5.	Employer contributions for plan year	8,281,695			
6.	Interest on (5) to end of plan year	<u>251,068</u>			
7.	Subtotal [(5) + (6)]	8,532,763			
8.	Changes in Actuarial Accrued Liability				
	a. Plan amendmentsb. Changes in actuarial assumptionsc. Changes in cost methodd. Total	0 0 <u>0</u> 0			
9.	Expected Unfunded Actuarial Accrued Liability as of August 1, 2014 [(4) - (7) + (8d)]	(859,218)			
10.	Actual Unfunded Actuarial Accrued Liability as of August 1, 2014	(7,002,367)			
11.	Actuarial (Gain) / Loss on Actuarial Value of Assets	(4,865,446)			
12.	Actuarial (Gain) / Loss on Actuarial Accrued Liability [(10) - (9) - (11)]	5,724,664			
13.	Actuarial (Gain) / Loss for prior plan year [(11) + (12)]	\$859,218			

Full Funding Limitation

The Full Funding Limitation for the plan year ending July 31, 2015 and the tax year ending July 31, 2015 is determined below. The bracketed numbers are as of the beginning of the plan year. The other numbers are as of the end of the plan year.

			Minimum Required Contribution	Maximum Deductible Contribution
1.	ERISA Actuarial Accrued Liability	7.00%		
2.	 a. Actuarial Accrued Liability b. Normal Cost c. Expected distributions d. Subtotal [(a) + (b) - (c)] Current Liability a. Current Liability b. Normal Cost c. Expected distributions d. Subtotal [(a) + (b) - (c)] 	[\$157,813,860] [3,936,015] [10,049,625] 7.00% [138,743,894] [4,354,187] [10,050,377]	\$168,860,830 4,211,536 10,753,099 162,319,267 148,455,967 4,658,980 10,753,903 142,361,044	\$168,860,830 4,211,536 10,753,099 162,319,267 148,455,967 4,658,980 10,753,903 142,361,044
3.	Adjusted Plan Assets a. Actuarial Value of Assets b. Market Value of Assets	7.00% [164,816,227] [164,816,227]	176,353,363 176,353,363	176,353,363 176,353,363
	 c. Credit Balance d. Undeducted employer contributions e. Expected distributions f. ERISA assets [min{(a), (b)} - (c) - (d) - (e)] g. Current Liability assets [(a) - (d) - (e)] 	[8,488,137] [0] [10,049,625])]	9,082,307 n/a 10,753,099 156,517,957 165,600,264	n/a 0 10,753,099 165,600,264 165,600,264
4.	Full Funding Limitation a. ERISA [max{(1d) - (3f), \$0}] b. Current Liability [max{90% x (2d) - (3g), \$0}] c. Full Funding Limitation [max{(a), (b)}]	\$O}]	5,801,310 0 \$5,801,310	0 0 \$0

Charges and Credits for Funding Standard Account

The amortization charges and credits for the Funding Standard Account for the plan year beginning August 1, 2014 are determined below.

1. Charges as of August 1, 2014

	Date Established	Description	Amortization Amount	Remaining Years	Outstanding Balance
a.	August 1, 1994	Plan amendment	\$135,227	10.0	\$1,016,264
b.	August 1, 1995	Plan amendment	675,406	11.0	5,419,176
C.	August 1, 1997	Plan amendment	2,969	13.0	26,550
d.	August 1, 2006	Plan amendment	135,737	22.0	1,606,519
e.	August 1, 2006	Change in assumptions	1,132,103	2.0	2,190,143
f.	August 1, 2010	Actuarial loss	29,427	1.0	29,427
g.	August 1, 2012	Actuarial loss	990,056	3.0	2,780,094
h.	August 1, 2013	Plan amendment	431,500	29.0	5,668,670
i.	August 1, 2013	Change in assumptions	541,624	9.0	3,775,820
j.	August 1, 2014	Actuarial loss	195,846	5.0	859,218
k.	Total		4,269,895		23,371,881

2. Credits as of August 1, 2014

		Date		Amortization	Remaining	Outstanding
		Established	Description	Amount	Years	Balance
	a.	August 1, 1994	Change in cost method	\$36,421	10.0	\$273,708
	b.	August 1, 2010	Change in assumptions	256,898	6.0	1,310,232
	C.	August 1, 2011	Actuarial gain	1,989,450	2.0	3,848,748
	d.	August 1, 2013	Actuarial gain	2,607,680	4.0	9,451,056
	e.	Total		4,890,449		14,883,744
3.	Ne	t outstanding baland	ce [(1k) - (2e)]			8,488,137
4.	4. Credit Balance as of August 1, 2014				8,488,137	
5.	. Accumulated reconciliation account as of August 1, 2014					
	a.	Additional Funding	Charges			0
	b.	Additional Interest	Charges			0
	C.	Due to Waived Fur	nding Deficiencies			<u>0</u>
	d.	Total [(a) + (b) + (c)]			0
6.	Bal	ance test result [(3)	- (4) - (5d)]			0
7.	Un	funded Actuarial Ac	crued Liability as of August 1,	2014, minimum \$0)	\$0

Charges and Credits for Maximum Deductible Contribution

The ten-year limitation bases for the preliminary Maximum Deductible Contribution as of August 1, 2014 are determined below.

1. Ten-year limitation bases

		Date Established	Amortization Amount	Remaining Years	Outstanding Balance
	a.	August 1, 2014	\$-931,757	10.0	\$-7,002,367
	b.	Total	(931,757)		(7,002,367)
2.	Ne	t outstanding balance			(7,002,367)
3.	Un	0			
4.	Bal	ance test [(2) - (3)]			(7,002,367)
5.		funded Actuarial Accrued of August 1, 2014	l Liability		\$(7,002,367)

Current Annual Cost and Minimum Required Contribution

The Current Annual Cost is the plan's cost under the minimum funding requirements prior to the recognition of the Full Funding Limitation and any Credit Balance. The Minimum Required Contribution is the amount needed to avoid a Funding Deficiency in the Funding Standard Account. These amounts for the plan year beginning August 1, 2014 are determined below.

1.	Charges for plan year			
	a. Funding Deficiency as of August 1, 2014	\$0		
	b. Normal Cost	3,936,015		
	c. Amortization charges (on \$23,371,883)	4,269,896		
	d. Interest on (a), (b), and (c) to end of plan year	574,414		
	e. Additional Funding Charge	<u>0</u>		
	f. Total	8,780,325		
2.	Credits for plan year			
	a. Amortization credits (on \$14,883,744)	4,890,449		
	b. Other credits	0		
	c. Interest on (a) and (b) to end of plan year	<u>342,331</u>		
	d. Total	5,232,780		
3.	Current Annual Cost for plan year			
	[(1f) - (2d)]	3,547,545		
4.	Full Funding Credit for plan year			
	a. Full Funding Limitation	5,801,310		
	b. Full Funding Credit	, ,		
	[(3) - (4a), but not less than \$0]	0		
5.	Credit Balance for plan year			
	a. Credit Balance as of August 1, 2014	8,488,137		
	b. Interest on (a) to end of plan year	594,170		
	c. Total	9,082,307		
6	Minimum Dequired Centribution for plan year			
6.	Minimum Required Contribution for plan year	¢Λ		
	[(3) - (4b) - (5c), but not less than \$0]	\$0		

Maximum Deductible Contribution under IRC Section 404

The Maximum Deductible Contribution under IRC Section 404 for the tax year beginning August 1, 2014 is determined below.

1.	Minimum Required Contribution for plan year beginning August 1, 2014	\$0
2.	Preliminary Maximum Deductible Contribution under IRC Section 404 for tax year	
	a. Normal Cost	3,936,015
	b. Amortization payment on ten-year limitation bases	(931,757)
	c. Interest to earlier of tax year end or plan year end	<u>210,298</u>
	d. Total	3,214,556
3.	Full Funding Limitation for tax year	0
4.	Unfunded 150% of Current Liability as of July 31, 2015	
	a. Current Liability (for IRC Section 404 purposes) projected	
	to end of year	142,361,044
	b. Actuarial Value of Assets (for IRC Section 404 purposes)	
	projected to end of year	165,600,264
	c. Unfunded 150% of Current Liability	
	[150% \times (a) - (b), but not less than \$0]	47,941,302
5.	Maximum Deductible Contribution under IRC Section 404 for tax year	
	[greater of (1) and (2d), but not more than (3), nor less than (4c)]	\$47,941,302

There are alternative calculations of the Maximum Deductible Contribution under IRC Section 404 that may produce a different amount than illustrated above. Additionally, deductibility of contributions to a defined contribution plan maintained for the same employees may be affected by the 25% of pay limitation for defined benefit and defined contribution plans combined. Please consult your tax advisors regarding the deductibility of cash contributions.

Present Value of Accumulated Plan Benefits

Accumulated Plan Benefits are benefits earned to date, based on pay history and service rendered to date, expected to be paid in the future to retired, terminated vested, and active participants, and beneficiaries of active or former participants. The Present Value of Accumulated Plan Benefits (determined on a plan continuation basis in accordance with FASB ASC Topic 960) as of August 1, 2014 is shown below.

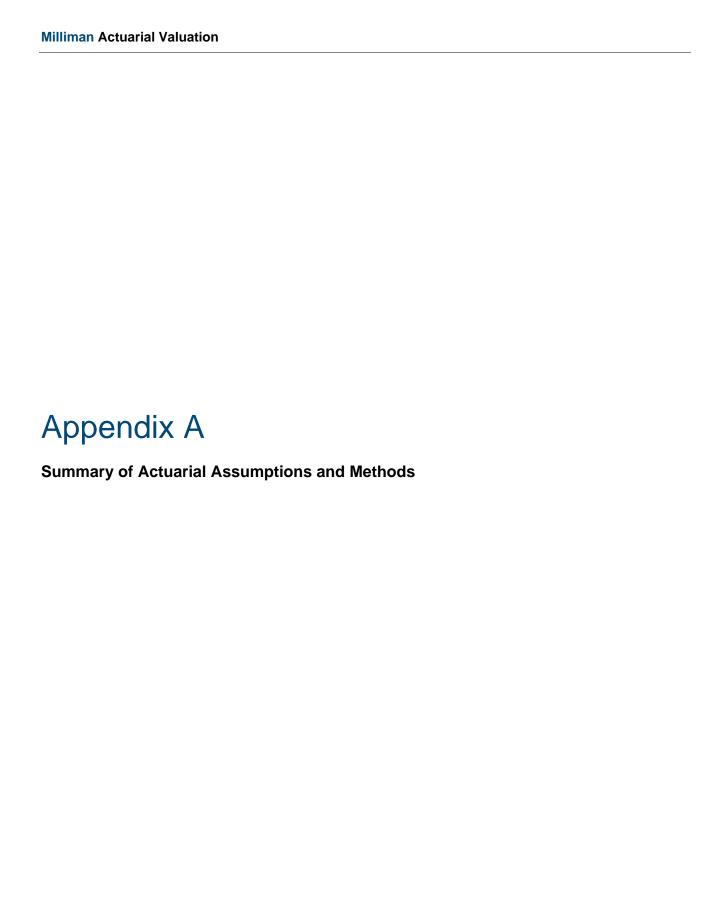
1	Present Value	of vested	Accumulated	Plan Renefits
Ι.	rieselli value	oi vesteu	Accumulated	rian benenis

	a.	Retired participants	\$80,978,482
	b.	Disabled participants	1,084,839
	C.	Beneficiaries	7,701,282
	d.	Terminated vested participants	10,562,513
	e.	Deferred disabled participants	1,449,741
	f.	Deferred beneficiaries	446,320
	g.	Active participants	<u>30,534,696</u>
	h.	Total	132,757,873
2.	2. Present Value of non-vested Accumulated Plan Benefits		5,368,873
3.	Pre	esent Value of all Accumulated Plan Benefits	
	[(1	n) + (2)]	138,126,746
4.	Ма	rket Value of Assets	\$164,816,227
5.	5. Funded ratio		
	a.	Vested benefits	
		$[(4) \div (1h)]$	124.15%
	b.	All benefits	
		$[(4) \div (3)]$	119.32%

Change in Present Value of Accumulated Plan Benefits

The change in the Present Value of Accumulated Plan Benefits (determined on a plan continuation basis in accordance with FASB ASC Topic 960) from August 1, 2013 to August 1, 2014 is shown below.

1.	Present Value of all Accumulated Plan Benefits as of August 1, 2013 \$134,736,236		
2.	Changes		
	a. Reduction in discount period	9,104,354	
	b. Benefits accumulated	3,795,056	
	c. Benefit payments	9,508,900	
	d. Plan amendments	0	
	e. Change in assumptions	0	
	f. Total		
	[(a) + (b) - (c) + (d) + (e)]	3,390,510	
3.	. Present Value of all Accumulated Plan Benefits as of August 1, 2014		
	[(1) + (2f)] \$138,126,74		



The ultimate cost of a pension plan is the excess of actual benefits and administrative expenses paid over actual net investment return on plan assets during the plan's existence until the last payment has been made to the last participant. The plan's "actuarial cost method" determines the expected incidence of actuarial costs by allocating portions of the ultimate cost to each plan year. The cost method is thus a budgeting tool to help ensure that the plan will be adequately and systematically funded. There are several commonly-used cost methods which differ in how much of the ultimate cost is assigned to each prior and future year. Therefore, the pattern of annual contributions varies with the choice of cost method. Annual contributions are also affected by the "asset valuation method" (as well as the plan provisions, actuarial assumptions, and actual plan demographic and investment experience each year).

Actuarial Cost Method

The actuarial cost method used in the valuation of this Plan is known as the entry age normal cost method. Under this method a projected retirement benefit at assumed retirement age is computed for each participant using anticipated future pay increases. The normal cost for each participant is computed as the level percentage of pay which, if paid from each participant's date of employment by the employer or any predecessor employer (thus, entry age) to his assumed retirement date, would accumulate with interest at the rate assumed in the valuation to an amount sufficient to fund his projected retirement benefit. The normal cost for the plan is the total of the individually computed normal costs for all participants including the costs for any death or disability benefits under the plan.

The accrued liability at any point in time for an active participant is the theoretical fund that would have been accumulated on his behalf from his normal cost payments and the earnings thereon for all prior years if the plan had always been in effect. For persons receiving benefits or entitled to a deferred vested retirement income, the accrued liability cost is equal to the present value of their future benefit payments. The accrued liability for the plan is the total of the individually computed accrued liability for all participants. The unfunded accrued liability for the plan is the excess of the accrued liability over the assets which have been accumulated for the plan. This unfunded accrued liability may be liquidated over a period of between five and thirty years (forty years for plans in existence on January 1, 1974) at the convenience of the employer with fixed or variable payments, subject to certain minimum payments on a cumulative basis needed to satisfy the minimum contribution requirements for the plan.

It should be noted that the accrued liability as of any date is not the actuarially computed present value of accrued or accumulated plan benefits as of that date. The accrued liability is the portion of the ultimate cost assigned to prior years by the cost method being used. The actuarially computed present value of accrued or accumulated plan benefits is the present value of retirement benefits which have been accrued or earned to date based only upon service and earnings to date.

The funding cost of the Plan is derived by making certain specific assumptions as to rates of interest, mortality, turnover, etc, which are assumed to hold for many years into the future. Since actual experience may differ somewhat from the assumptions, the costs determined by the valuation must be regarded as estimates of the true costs of the Plan.

Asset Valuation Method

For purposes of applying the actuarial cost method, effective October 27, 1996, plan assets are valued at market value. Prior to October 27, 1996, plan assets were invested with American General and were valued at contract value.

Changes in Actuarial Methods since Prior Valuation

None.

Interest Rates

• For funding purposes: 7.00% per annum, compounded annually.

• For current liability purposes: 7.00% per annum, compounded annually.

Earnings Progression

Age	Rate	Age	Rate
20-21	7.5%	40-41	4.2
22-23	7.0	42-44	4.1
24	6.5	45-49	4.0
25	6.4	50-52	3.8
26	6.3	53	3.7
27	6.2	54	3.6
28	6.1	55-57	3.5
29	6.0	58-59	3.2
30-39	4.5	60-70	3.0

Future Social Security Wage Base Increases

4.00% per annum, compounded annually.

Inflation

2.50% per annum, compounded annually.

Mortality

- For healthy lives: For Salaried participants, RP-2000 White Collar Mortality Table with Projection Scale AA for males and females. For Hourly participants, RP-2000 Blue Collar Mortality Table with Projection Scale AA for males and females.
- For disabled lives: Pragmatic Disabled Lives Continuance Table.

Turnover

Age	Rate	Age	Rate
15-24	5.0%	36-39	4.1%
25-59	10.0	40-44	3.6
30	6.5	45	2.4
31-32	6.2	46-49	2.5
33	6.0	50-54	3.0
34	5.5	55-60	2.0
35	5.0	61+	0.0

Retirement

Age	Rate	Age	Rate
50-54	0.0%	64	30.0%
55-58	5.0	65	35.0
59	10.0	66	40.0
60-61	15.0	67-69	50.0
62	20.0	70+	100.0
63	25.0		

Disability

Selected rates are as follows:

Age	Rate for Males	Rate for Females
20	.097%	.156%
25	.112	.179
30	.120	.192
35	.127	.204
40	.147	.235
45	.197	.316
50	.356	.570
55	.681	1.089
60	1.380	2.208

Marital Characteristics

- For participants not in pay status: 100% of participants are assumed to be married, with males 3 years older than females.
- For participants in pay status: Actual birth dates of spouses are included in the census data, where relevant.

Expenses

Normal Cost is loaded by \$750,000 for administrative expenses.

Benefits Not Valued

All benefits are valued.

Special Data Adjustments

None.

Changes Since Last Valuation

None.



Appendix B

Summary of Principal Plan Provisions

This summary of plan provisions is intended to only describe the essential features of the plan. All eligibility requirements and benefit amounts shall be determined in strict accordance with the plan document itself.

Definitions

Accrued Benefit: Determined under the fractional rule, equal to that amount which is in the same proportion to the Participant's Normal Retirement Benefit as the Participant's Years of Accrual Service completed as of the date of determination bear to the total Years of Accrual Service the Participant would complete if he were to continue to participate until his Normal Retirement Date.

Actuarially Equivalent: Equality in value such that the present value of the amount under any form of payment is essentially the same as the present value of the amount under the normal form of annuity payment for single participants. Actuarially Equivalent factors are based on the 2014 Applicable Mortality Table blended for Males and Females and an interest rate of 6%.

Average Monthly Compensation: Determined by dividing the total Compensation received during the 5 consecutive Compensation Periods (during the last 10 years of employment) for which Compensation was highest by the number of months during such period. All fractional Compensation Periods will be taken into account.

Compensation: That compensation which is treated as FICA wages without regard to the Social Security taxable wage base, excluding overtime and bonuses. In the case of hourly employees, Compensation as of any date is based on the straight time rate per hour assuming they work 2080 hours per year. Compensation also includes any amounts which are treated as salary reduction contributions and used to purchase non-taxable benefits under Section 125 or 401(k) of the Internal Revenue Code.

Compensation in excess of the Statutory Compensation Limit will be disregarded. Statutory Compensation Limit means \$260,000 for the Plan Year beginning August 1, 2014, as adjusted in accordance with Code Section 401(a)(17)(B). For purposes of applying this compensation limit, a family member of a Highly Compensated Employee is subject to the single aggregate compensation limit imposed on the Highly Compensated Employee if the family member is either the Employee's spouse or is a lineal descendant who has not attained the age of 19 by the end of the Plan Year.

The Compensation Period is the 12 month period which begins each August 1 and ends each July 31.

Effective Date: August 1, 1988.

The plan was last amended effective December 31, 2012.

Eligible Employee Classification: A classification of employees, the members of which are eligible to participate in the Plan. The Plan covers all employee classifications except leased employees and casual employees.

One Year Break-in-Service: Occurs in any 365-day period following a Participant's date of termination in which an employee does not complete at least one hour of service.

Plan Sponsor: Port of Houston Authority of Harris County, Texas. The Plan Administrator is the Personnel Manager.

Plan Year: 12 month period beginning August 1 and ending July 31.

Years of Service

For Eligibility purposes: Determined using the Hours of Service Method. A Year of Eligibility Service is credited for each Computation Period during which an Employee is credited with at least 1,000 hours of

service. The Computation Period is the 12 consecutive month period beginning with the employee's employment commencement date and anniversaries thereof. All of an employee's Years of Eligibility Service are taken into account in determining his eligibility to participate.

For Benefit purposes: Determined using the Elapsed Time Method. All of an employee's Years of Benefit Service are taken into account in determining the monthly benefit except:

- service for which the employee was not entitled to receive Compensation; and
- service while the employee was not in an Eligible Employee Classification.

For Accrual purposes: Determined using the Elapsed Time Method. All of an Employee's Years of Accrual Service are taken into account in determining the monthly benefit except:

- service for which the employee was not entitled to receive Compensation; and
- service while the employee was not in an Eligible Employee Classification.

For Vesting purposes: Determined using the Elapsed Time Method. All of an employee's Years of Vesting Service are taken into account in determining Vested Percentage.

Eligibility for Participation

An Employee who is a member of an Eligible Employee Classification will become a participant in the Plan on the August 1st which coincides with or next follows the completion of one Year of Eligibility Service.

Normal Retirement

Normal Retirement Date: The first day of the month coincident with or next following the later of attainment of age 65.

Normal Retirement Benefit: A monthly retirement pension benefit commencing on the Participant's Normal Retirement Date payable in the Normal Benefit Form in an amount equal to 2.3% of Average Monthly Compensation multiplied by Years of Benefit Service not in excess of 30.435 years

Normal Benefit Form: Lifetime Pension, 5 Years Certain, a monthly pension benefit payable for the lifetime of the Participant with payments guaranteed for a minimum of 5 years. In the event of the Participant's death prior to the expiration of 5 years, the same monthly pension benefit will be continued to the Participant's Beneficiary for the remainder of the 5 year period.

Early Retirement

Early Retirement Date: The first day of the month so elected by the Participant which coincides with or next follows the date upon which the Participant satisfies one of the following requirements:

- Attainment of age 62; or
- Completion of 30 Years of Vesting Service; or
- The sum of the Participant's age and Years of Vesting Service equals 85 or more, provided the Participant has attained age 55 or more

Early Retirement Benefit: Equal to the Actuarial Equivalent of the Participant's Accrued Benefit determined as of his Early Retirement Date. A Participant may retire on the first day of any month following the satisfaction of (3) above and receive his Accrued Benefit without any Actuarial Equivalent reduction.

Late Retirement

Late Retirement Date: The first day of the month coincident with or next following the date of termination of employment if it occurs after the Normal Retirement Date.

Late Retirement Benefit: At actual retirement, the benefit will be equal to the monthly benefit which is based on the Normal Retirement Benefit formula using the Participants' Years of Benefit Service and Compensation through his Late Retirement Date.

Termination

Termination Date: The date of termination of service other than for reasons of retirement, disability, or death

Termination Benefit: The Accrued Benefit multiplied by the Vested Percentage below, payable at the Normal Retirement Date.

Years of Vesting Service	Vested Percentage
Less than 5	0%
5 or more	100

Preretirement Death

In the event of the death of a Participant prior to the date that he begins to receive a monthly pension benefit under the Plan, the Participant's surviving spouse, if any, will be entitled to receive a preretirement death benefit.

If the Participant has completed of 15 Years of Vesting Service, the Participant's surviving spouse, if any, will be entitled to receive a monthly pension benefit equal to 50% of the Participant's Accrued Benefit determined as of his date of death.

The spouses of Participants with less than 15 Years of Vesting Service at the date of death will receive a Qualified Pre-retirement Survivor Annuity, equal to 50% of the monthly pension benefit which would have been payable had the Participant retired on the day before his death and elected a Joint and 50% Contingent Survivor Pension. A Joint and 50% Contingent Pension provides a monthly pension benefit payable for the lifetime of the Participant and, upon the Participant's death, if the Participant's spouse survives the Participant, a monthly pension benefit will continue for the remaining lifetime of the surviving spouse equal to 50% of the monthly pension benefit which was payable during the joint lifetime of the Participant and the Participant's surviving spouse.

Disability Retirement

Disability Retirement Date: The first day of the month coincident with or next following the date of termination of his employment due to disability provided such Participant has been found to be eligible for a Disability Retirement Benefit.

An Active Participant will be eligible for a Disability Retirement Benefit under the Plan upon the occurrence of permanent disability coincident with or following the Participant's completion of 5 Years of Vesting Service.

Disability Retirement Benefit: Equal to the Normal Retirement Benefit to which the Participant would have been entitled if he had continued to be an employee until his Normal Retirement Date with such benefit calculated on the basis of his Average Monthly Compensation as of his Disability Retirement Date. Such benefit will begin on his Normal Retirement Date.

If a Participant satisfies the requirements for a Disability Retirement Benefit and also satisfies the requirements for a Vested Accrued Benefit, the portion of his Disability Retirement Benefit which is the Actuarial Equivalent of his Vested Accrued Benefit will be payable in the Normal Benefit Form (or any optional benefit form) and will be subject to the joint and survivor annuity distribution requirements. The remaining portion, if any, of the Actuarial Equivalent of the Participant's Disability Retirement Benefit will be payable as a Lifetime Pension with a monthly benefit payable for the Participant's lifetime with payments terminating upon his death.

Permanent Disability: A Participant will be considered permanently disabled if he becomes eligible for disability benefits under the Social Security Program and, in the opinion of the Plan Administrator,

- he is prevented from performing the usual duties of his employment or any other employment for which he is reasonably suited as a result of his education, training and experience;
- such disability is likely to be both continuous and permanent;
- such disability occurs on or after the Effective Date of the Plan but prior to the Participant's Normal Retirement Date; and
- such disability is not, in the opinion of the Plan Administrator, the result of injury or disease sustained by the Participant which was diagnosed or discovered subsequent to the date his employment has terminated.

Forms of Payment

Optional benefit forms are available and equal to the Actuarial Equivalent of the Normal Benefit Form and may be in an amount more than or less than that provided by the Normal Benefit Form depending on the option selected. Such distribution may be in one or more of the following forms:

Lifetime Pension, 10 Years Certain: Monthly pension benefit payable for the lifetime of the Participant with payments guaranteed for a minimum of 10 years.

Lifetime Pension, 15 Years Certain: Monthly pension benefit payable for the lifetime of the Participant with payments guaranteed for a minimum of 15 years.

Lifetime Pension, 20 Years Certain: Monthly pension benefit payable for the lifetime of the Participant with payments guaranteed for a minimum of 20 years.

Joint & 50% Survivor Pension: Monthly pension benefit payable during the joint lifetime of the Participant and the Participant's spouse; reduces to 50% of the original amount upon the first death.

Joint & 75% Survivor Pension: Monthly pension benefit payable during the joint lifetime of the Participant and the Participant's spouse; reduces to 75% of the original amount upon the first death.

Joint & 100% Survivor Pension: Monthly pension benefit payable for as long as either the Participant or the Participant's spouse is alive.

Frozen Participation

The plan was frozen to new entrants effective August 1, 2012.

Changes in Plan Provisions since Prior Valuation

None



Appendix C

General Rules

General Rules

The Employee Retirement Income Security Act of 1974 (ERISA) requires that an accounting procedure be established and maintained for each retirement plan covered under the Act to determine the minimum funding requirements. This accounting procedure involves the establishment of a "Funding Standard Account." The purpose of this account is to keep track of the funding status of the Plan on a cumulative basis with regard to the minimum required contributions to the Plan. Each Plan Year the account is charged with certain amounts such as the normal cost for the year and the amounts (if any) which are required to amortize the unfunded accrued liability or the unfunded frozen actuarial liability over a specified period of years. Each Plan Year the account is credited with a certain amount such as the plan sponsor's contributions for the year and any amortization payments. At the end of each Plan Year, the cumulative credits to the account must be sufficient to offset the cumulative charges to the account such that the balance is zero, or that a net credit balance exists. A net credit balance represents a margin resulting from contributions made to the Plan in excess of the minimum amounts required. A funding deficiency exists for a Plan Year if, as of the end of the Plan Year, the Funding Standard Account has a net debit balance.

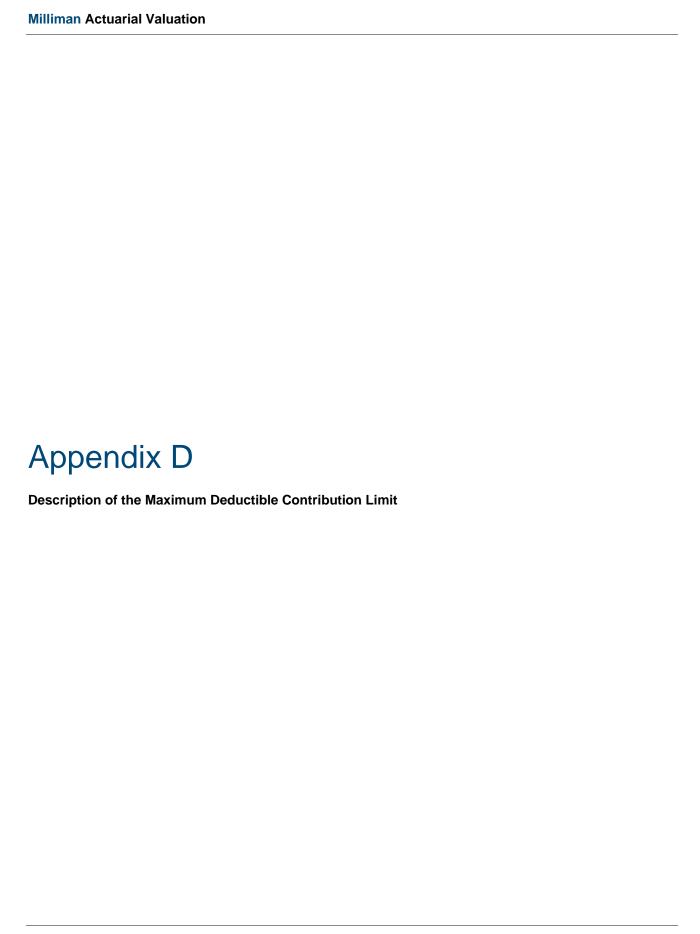
For any Plan Year which is less than a full twelve months in length, the normal cost, amortization charges and amortization credits are reduced on a pro rata basis to reflect the length of the short Plan Year.

The current annual cost for a given Plan Year is equal to the minimum required contribution for the Plan Year before recognition of any credits which may have accumulated from having contributed more than the minimum required contribution for prior Plan Years. If no credits have been accumulated, the minimum required contribution for the Plan Year is equal to the current annual cost.

Timing of Contribution

To avoid a funding deficiency, a contribution sufficient to meet the minimum funding requirements must be made to the trust fund not later than eight and one-half months after the end of the Plan Year. A portion of the minimum required contribution must be contributed prior to the end of each plan quarter. This portion is equal to 6.25% for Plan Years beginning in 1989, 12.50% for Plan Years beginning in 1990, 18.75% for Plan Years beginning in 1991, and 25.00% for Plan Years beginning in 1992 and later. Failure to meet the quarterly contribution schedule will subject the Plan to additional interest charges to its Funding Standard Account.

The Internal Revenue Service will impose a 10% excise tax on any funding deficiency existing as of the end of a Plan Year. If a funding deficiency is not corrected within a specified period determined by the Internal Revenue Service (but not less than 90 days), an excise tax of 100% of the amount of the deficiency will be imposed. This excise tax is non-deductible. Application can be made to the Internal Revenue Service to waive or defer such minimum payment in the event it can be shown to the satisfaction of the Internal Revenue Service that such payment will result in hardship.



August 1, 2014 Actuarial Valuation
Port of Houston Authority Restated Retirement Plan

General Rules

A plan sponsor can deduct for income tax purposes only such amounts that fall within the permissible limits set forth in Section 404(a) of the Internal Revenue Code as amended. Any contributions in excess of such limits will be subject to a nondeductible 10% excise tax. This excise tax will be imposed annually on any accumulated undeducted contributions until such contributions are deducted.

The general rule on the deductibility of employer contributions is that the amount required to meet minimum funding standards may be deducted.

A second rule permits the employer to deduct annually the amount necessary to fund, with respect to each participant, the unfunded present value of the participant's future benefits over the participant's remaining future service. However, if the remaining unfunded present value with respect to any three participants is more than 50% of the total remaining unfunded cost, the amount of remaining unfunded cost attributable to these participants must be distributed over a period of at least five years.

A third rule permits the employer to deduct annually an amount equal to the normal cost of the Plan plus an amount necessary to amortize any initial accrued liability or any increase or decrease in such accrued liability over a period of ten years.

A fourth rule provides that the tax deduction for any particular year cannot exceed the amount needed to bring the Plan to a fully funded status. (This amount is called the full funding limitation). That is, no deductions can be taken for contributions that would raise the plan assets to a level above the greater of (1) the Plan's accrued liability, or (2) 90% of the current liability of the Plan as of the end of the Plan Year, less Plan assets as of the end of the Plan Year.

A fifth rule permits employees with more than 100 plan participants to deduct annually an amount equal to 150% of the current liability of the Plan as of the end of the Plan Year less plan assets as of the end of the Plan Year, even if such amount exceeds the full funding limitation.

Maintenance of Stock Bonus or Profit Sharing Plan

An additional limitation is imposed if (1) the plan sponsor maintains a stock bonus or a profit-sharing trust for any employees who are also participants of the defined benefit plan and (2) any contributions paid into such a trust are deductible in the current fiscal year. The total amount that is otherwise deductible cannot exceed the greater of (1) 25% of covered payroll or (2) the amount required to meet the minimum funding standards.

Fiscal Year versus Plan Year

Although the deductible limit applies for an employer's fiscal year, the deductible limit is determined on the basis of a Plan Year. If the employer's fiscal year coincides with the Plan Year, the deductible limit on the fiscal year is the deductible limit for the Plan Year that coincides with that year.

If the employer's fiscal year does not coincide with the Plan Year, the deductible limit for a given fiscal year of the employer is one of the following alternatives:

- The deductible limit determined for the Plan Year commencing within the fiscal year.
- The deductible limit determined for the Plan Year ending within the fiscal year.
- A weighted average of alternatives (1) and (2). Such an average may be based, for example, upon the number of months of each Plan Year falling within the fiscal year.

The employer must use the same alternatives for each fiscal year unless consent to change is obtained from the Commissioner of the Internal Revenue Service.

For any fiscal year which is less than a full twelve months in length, the normal cost and any amortization charges or credits are generally reduced on a pro rata basis to reflect the length of the short fiscal year

Timing of Contribution

For purposes of making a tax-deductible contribution for a given fiscal year, the contribution must be paid over to the trustee not later than the due date for the tax return. If an extension for the tax return is received, the extension will also apply to the latest date that a deductible contribution may be made.





Glossary

Glossary

Accrued Liability: That portion, as determined by a particular actuarial cost method, of the actuarial present value of plan benefits and expenses which is not provided by future normal costs. The accrued liability at any point in time for an active participant is the theoretical fund that would have been accumulated on his behalf from his normal cost payments and the earnings thereon for all prior years if the plan had always been in effect. For persons receiving benefits or entitled to a deferred vested retirement income, the accrued liability cost is equal to the present value of their future benefit payments. The accrued liability for the plan is the total of the individually computed accrued liability for all participants. Also referred to as Actuarial Accrued Liability.

Accumulated Plan Benefit: The amount of an individual's pension benefit (whether or not vested) which has been earned as of a specified date based upon service and compensation to that date. Also referred to as Accrued Benefit.

Actuarial Assumptions: Assumptions as to the occurrence of future events affecting pension costs, such as: mortality, withdrawal, disablement and retirement; changes in compensation and national pension benefits; rates of investment earnings and asset appreciation or depreciation; procedures used to determine the actuarial value of assets; and other relevant items.

Actuarial Cost Method: A particular technique used to establish the amount and incidence of the annual actuarial cost of plan benefits.

Actuarial Equivalent: Of equal actuarial present value, determined as of a given date with each value based upon the same set of actuarial assumptions.

Actuarial Gain or Loss: A measure of the difference between actual experience and that which is expected based upon a set of actuarial assumptions, during the period between two actuarial valuation dates, as determined in accordance with a particular actuarial cost method.

Actuarial Value of Assets: The value of cash, investments and other property belonging to a pension plan, as used by the actuary for the purpose of an actuarial valuation.

Additional Funding Charge: Amount which is required to be contributed for the Plan Year to amortize a portion of the unfunded Current Liability existing as of the beginning of the Plan Year for employers with more than 100 plan participants.

Amortization Payments: That portion of the pension plan contribution which is designated to pay interest on and to amortize the unfunded accrued liability or the unfunded frozen actuarial liability.

Current Annual Cost: The minimum required contribution for a plan year before recognition of any credits which may have accumulated from having contributed more than the minimum required contribution for prior plan years and before the application of any full funding limitation. If no credits have been accumulated, the minimum required contribution for a plan year is equal to the current annual cost.

Current Liability: The present value of all Accumulated Plan Benefits, determined using a restricted interest rate which must be within a range of 90% to 100% of the average rate on the composite corporate bond index during the previous four years.

ERISA: The Employee Retirement Income Security Act of 1974.

Frozen Actuarial Liability: That portion of the present value of future benefits which is separated as of a valuation date and frozen under certain actuarial cost methods. Generally this separated portion is the sum of an initial unfunded accrued liability and any increments or decrements in the accrued liability subsequently established as a result of changes in plan benefits or actuarial assumptions.

Full Funding Limitation: The amount of contribution needed to bring the plan to a fully funded status. The full funding limitation is equal to the excess of the greater of:

- the Accrued Liability under the plan (including the Normal Cost) over the lesser of the market value of assets or the actuarial value of assets as of the end of the Plan Year, or
- 90% of the Current Liability under the plan, over the actuarial value of assets as of the end of the Plan Year.

Funded Ratio: The ratio, as of a given date, of the market value of plan assets to the present value of accumulated plan benefits. When the market value of plan assets is equal to the present value of accumulated plan benefits, the funded ratio is equal to 100%. When the funded ratio is less than 100%, there may be sufficient assets to cover the vested accumulated plan benefits but not sufficient assets to cover all of the additional nonvested accumulated plan benefits. At the time that a retirement plan is adopted, the funded ratio is usually substantially less than 100% but usually exceeds 100% after the plan has been funded on an ongoing basis for a period of years (such as ten). The funded ratio may decline from one year to the next, however, as a result of benefit improvements or a relative decline in the amount of assets when measured against the usual increase in the value of accumulated plan benefits from year to year.

Funding Standard Account: An account which must be maintained by pension plan sponsors to measure compliance with the minimum funding provisions of ERISA. The account is charged annually with the normal cost for the year and, if applicable, required amortizations of the unfunded accrued liability or the unfunded frozen actuarial liability. It is credited with the plan sponsor's contributions. A deficiency in the account may indicate a failure to meet the funding requirements while a credit balance indicates a funding surplus which can be used to reduce future contributions. (A zero balance indicates that the minimum requirements have been precisely met.)

Future Benefits: Those pension plan benefit amounts which are expected to be paid at various future times under a particular set of actuarial assumptions, taking into account such items as the effect of advancement in age and past and anticipated future compensation and service credits. Also referred to as Projected Benefits.

Normal Cost: That portion of the present value of future pension plan benefits and expenses which is allocated to a valuation year by the actuarial cost method.

One-year Term Cost: The actuarial present value of all benefits expected to become payable in the future as a result of an event or events expected to occur during a given valuation year.

Present Value: The value of an amount or series of amounts payable or receivable at various times, determined as of a given date by the application of a particular set of actuarial assumptions. Also referred to as Actuarial Present Value.

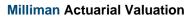
Quarterly Installments: That portion of the Minimum Required Contribution which must be contributed by the 15th day of the month following the end of each Plan Year quarter.

Unfunded Accrued Liability: The excess of the accrued liability over the actuarial value of assets.

Unfunded Frozen Actuarial Liability: The portion of the frozen actuarial liability remaining after the addition of interest and the deduction of the amortization payments.

Vested Accumulated Plan Benefit: The portion of an individual's accumulated plan benefit which is vested. Also referred to as Vested Accrued Benefit.

Vested Funded Ratio: The ratio, as of a given date, of the market value of the plan assets to the present value of vested accumulated plan benefits.





Funding Policy Calculation

Funding Policy Documentation

This Appendix F contains documentation of the funding policy determinations adopted by the Pension Committee on September 15, 1997, with respect to the Port of Houston Authority Restated Retirement Plan (Plan). These determinations rely on information contained in this report for the year ending 7/31/2015, and/or comparable reports issued for prior years. The Funding Policy of the Plan will be comprised of Normal Cost plus amortization of the unfunded obligation, determined using the Entry Age Normal cost method.

When plan assets exceeded actuarial targets, the contribution will be the normal cost. The amortization payment resulting from the above schedule must amortize the unfunded obligation in at least 30 years. The amortization payment will be determined as a level dollar amount.

Plan assets will be valued at market value.

Appendix F determinations should be used only for the purpose of complying with the funding policy. Additional determinations may be necessary for other purposes, including compliance with the provisions of GASB 67/68.

Funding Policy Contribution for Plan Year ended 7/31/2015

a. Normal Cost	\$3,936,015
b. Amortization	0
c. Interest	157,981
d. Contribution Excess/Deficiency	0
e. Total (a)+(b)+(c)+(d)	\$4,093,996

Actuarial Valuation Date 8/1/2014

Actuarial Cost Method Entry Age Normal

Unfunded Actuarial Accrued Liability \$0

Equivalent Single Amortization Period 0 years

Asset Valuation Method Market Value

Investment Rate of Return 7.00%

Projected Salary Increases 3.0% to 7.5%

Inflation 2.50%

Cost of Living Adjustment None

Funding Policy Schedule of Amortization Bases

Components of the unfunded actuarial liability are amortized as level dollar amounts using the closed basis. Components consisting of actuarial gains and losses are amortized over 5 years. Components consisting of amendments are amortized over 30 years, except the 8/95 amendment that is amortized over 5 years. Components consisting of revised assumptions are amortized over 10 years. Components consisting of revised actuarial methods are amortized over 30 years. The resulting equivalent single amortization base is amortized over a maximum period of 30 years.

Funding Policy Schedule of Funding Progress for Plan Years Ending 7/31/2015 and earlier

See Appendix F-1

Funding Policy Schedule of Employer Contributions for Plan Years Ending 7/31/2015 and earlier

See Appendix F-2

Funding Policy Schedule of Employer Contributions for the Plan Year Ended 7/31/2015

11/15/2014	\$1,023,499
1/15/2015	\$1,023,499
4/15/2015	\$1,023,499
6/15/2015	\$1,023,499
Total	\$4,093,996

Appendix F-1

Port of Houston Authority Retirement Plan

Schedule of Funding Progress

Actuarial Valuation Date	Actuarial Value of Assets (a)	Actuarial Accrued Liability - Entry Age (AAL) (b)	Unfunded AAL (UAAL) (b-a)	Funded Ratio (a/b)	Covered Payroll (c)	UAAL as a Percentage of Covered Payroll ((b-a)/c)
8/1/1993	49,758,151	49,725,289	(32,862)	100.1%	15,433,126	(0.2%)
8/1/1994	52,889,104	53,002,829	113,725	99.8%	16,405,014	0.7%
08/01/1995*	55,560,254	63,947,567	8,387,313	86.9%	14,499,135	57.8%
8/1/1996	58,642,876	66,326,734	7,683,858	88.4%	15,416,326	49.8%
8/1/1997	67,829,173	67,387,724	(441,449)	100.7%	16,174,442	(2.7%)
8/1/1998	70,763,045	68,844,893	(1,918,152)	102.8%	16,825,447	(11.4%)
8/1/1999	70,935,582	70,939,814	4,232	100.0%	16,388,149	0.0%
8/1/2000	70,309,053	73,452,556	3,143,503	95.7%	17,550,162	17.9%
8/1/2001	64,677,712	77,033,505	12,355,793	84.0%	18,778,969	65.8%
8/1/2002	59,637,491	80,187,561	20,550,070	74.4%	20,257,220	101.4%
8/1/2003	66,992,188	83,562,068	16,569,880	80.2%	21,968,773	75.4%
8/1/2004	74,867,530	87,331,953	12,464,423	85.7%	23,170,058	53.8%
8/1/2005	84,810,133	89,911,993	5,101,860	94.3%	24,113,184	21.2%
08/01/2006**	89,737,077	104,321,646	14,584,569	86.0%	26,285,989	55.5%
8/1/2007	101,148,401	109,918,975	8,770,574	92.0%	28,620,863	30.6%
8/1/2008	96,724,229	117,731,407	21,007,178	82.2%	32,270,226	65.1%
8/1/2009	93,179,637	122,093,307	28,913,670	76.3%	32,695,393	88.4%
8/1/2010	105,870,699	128,583,531	22,712,832	82.3%	34,938,502	65.0%
8/1/2011	123,763,457	132,494,966	8,731,509	93.4%	35,570,719	24.5%
8/1/2012	129,522,543	139,259,442	9,736,899	93.0%	35,081,902	27.8%
08/01/2013***	151,454,771	154,450,530	2,995,759	98.1%	33,689,999	8.9%
8/1/2014	164,816,227	157,813,860	(7,002,367)	104.4%	31,376,937	(22.3%)

^{*} Includes effect of October 1995 early retirement window

This work product was prepared solely for the Port of Houston Authority for the purposes described herein and may not be appropriate to use for other purposes. Milliman does not intend to benefit and assumes no duty or liability to other parties who receive this work.

^{***} Includes effect of April 2006 COLA and August 2006 assumptions changes
**** Includes effect of December 2013 Early Retirement Window and 2013 assumption change

Appendix F-2

Port of Houston Authority Retirement Plan

Schedule of Employer Contributions

Year	Funding	
Ended	Policy	Percentage
July 31	Contribution	Contributed
1996	2,981,500	100.0%
1997	3,129,838	100.0%
1998	1,667,584	100.0%
1999	1,011,261	100.0%
2000	1,126,800	100.0%
2001	2,136,112	100.0%
2002	3,228,692	100.0%
2003	6,915,752	100.0%
2004	6,983,092	100.0%
2005	7,131,380	100.0%
2006	5,813,248	100.0%
2007	6,509,928	100.0%
2008	3,929,348	100.0%
2009	7,357,368	100.0%
2010	9,857,308	100.0%
2011	10,808,796	100.0%
2012	8,132,756	100.0%
2013	9,870,470	100.0%
2014	5,278,440	156.9%

This work product was prepared solely for the Port of Houston Authority for the purposes described herein and may not be appropriate to use for other purposes. Milliman does not intend to benefit and assumes no duty or liability to other parties who receive this work.

Appendix F-3

Port of Houston Authority Retirement Plan

Net Pension Obligation under GASB 25/27

Accounting Information as required under GASB Statement Nos. 25 and 27

	FYE 7/31	FYE 7/31	FYE 7/31	FYE 7/31
	2014	2013	2012	2011
Annual Required Contribution (ARC)	5,278,440	9,870,470	8,132,756	10,808,796
Interest on Net Pension Obligation/(Asset)	0	0	0	0
Adjustment to ARC	<u>0</u>	<u>0</u>	<u>0</u>	<u>0</u>
Annual Pension Cost (APC)	5,278,440	9,870,470	8,132,756	10,808,796
Contributions Made	8,281,695	9,870,470	8,132,756	10,808,796
Increase (Decrease) in Net Pension Obligation/(Asset)	(3,003,255)	0	0	0
Net Pension Obligation/(Asset) beginning of year	0	0	0	0
Net Pension Obligation/(Asset) end of year	(3,003,255)	0	0	0
Percentage of Pension Cost contributed	156.90%	100.00%	100.00%	100.00%
Percentage of ARC contributed	156.90%	100.00%	100.00%	100.00%

This work product was prepared solely for the Port of Houston Authority for the purposes described herein and may not be appropriate to use for other purposes. Milliman does not intend to benefit and assumes no duty or liability to other parties who receive this work.